

Lane County

Tax Distribution Detail

For May 01 - 31, 2021

Funds Distributed on June 11, 2021





To all Lane County Taxing Districts:

Below is a summary, and detailed documents, showing the amount paid to your district either by LGP deposit or by ACH on June 11, 2021 for taxes collected 05/01/2021 through 05/31/2021.

The summary sheets are in alphabetical order however you may notice we have combined information for those of you who collect for multiple districts.

To find your detailed Fund Revenue Distribution sheet(s), please do a search (Ctrl+F) for your specific identifying fund-code located to the left of your district name. If you need to search for multiple districts, utilize Adobe's prior screen navigation keyboard shortcut (Alt + Left Arrow) which acts as a browser "back" button.

These reports are also available on our website at https://lanecounty.org/cms/One.aspx?portalId=3585881&pageId=4082568. If you have any questions please contact: Andrew Bemiller at andrew.bemiller@lanecountyor.gov or Crystal Nevins at crystal.nevins@lanecountyor.gov.

*Please note: Since early 2017, Lane County has posted all tax distribution reports online. Please note that Lane County will no longer be providing year end summary reports. All distribution information will be available at our website anytime. Please contact us if you need any assistance navigating to our website or obtaining your districts detailed information.



Fund-Code 45-4114	<u>District Name</u> Alsea School District 7J	Tax Distribution	CG UR Taxes	<u>Total</u>
60-6004	Bailey Spencer Rural Fire Protection District	2,596.53	-	2,596.53
45-4052	Bethel School District 52	301,895.74	-	301,895.74
47-4521	Bethel School District 52 Bond	109,241.31	<u>-</u>	109,241.31
45-4090	Blachly School District	5,678.45	-	5,678.45
67-6705	Blue River Water District	408.59	-	408.59
50-5005	City of Coburg	14,595.85	-	14,595.85
50-5006	Coburg Urban Renewal	7,062.17	-	7,062.17
50-5010	City of Cottage Grove	88,854.57	0.06	88,854.63
50-5015	City of Creswell	19,075.77	-	19,075.77
50-5160	Creswell Urban Renewal	300.77	-	300.77
50-5030	City of Eugene	2,313,122.97	-	2,313,122.97
50-5031	Eugene Urban Renewal Downtown	45,134.87	-	45,134.87
50-5033	Eugene Urban Renewal Riverfront	53,042.34	-	53,042.34
50-5032	Eugene Urban Renewal SL Downtown	0.68	-	0.68
50-5036	Eugene Tax 13	0.01	-	0.01
50-5038	Eugene TD93-06	0.02	-	0.02
50-5034	Eugene Urban Renewal Special Levy-Riverfront	0.18	-	0.18
50-5039	City of Eugene-Eug93-06TD	0.01	-	0.01
50-5035	City of Florence	51,413.10	-	51,413.10
50-5040	City of Junction City	51,230.15	-	51,230.15
50-5045	City of Lowell	2,703.36	-	2,703.36
50-5050	City of Oakridge	19,879.56	-	19,879.56
50-5055	City of Springfield	616,035.11	-	616,035.11
50-5057	Glenwood Urban Renewal Dist.	18,624.62	-	18,624.62
50-5056	Springfield Downtown UR	14,607.74	-	14,607.74
81-8101	Lane County Metropolitan WW Ser District	1.02	-	1.02
50-5060	City of Veneta	30,303.85	-	30,303.85
50-5065	City of Westfir	2,393.49	-	2,393.49
60-6008	Coburg Rural Fire Protection District	12,497.35	-	12,497.35
62-6008	Coburg RFPD - Bond	24.47	-	24.47
45-4040	Creswell School District 40	88,578.60	-	88,578.60
67-6707	Creswell Water Control District	61.32	-	61.32
45-4066	Crow-Applegate-Lorane School District 66	32,582.20	-	32,582.20
05-0000	Lane Education Service District	136,110.38	-	136,110.38
45-4071	Lowell School District 71	26,705.48	-	26,705.48
45-4079	Marcola School District 79J	23,618.98	-	23,618.98
68-9010	Dearborn Island Water Control	88.23	-	88.23
60-6020	Dexter Rural Fire Protection District	6,660.46	-	6,660.46
74-0000	Dexter Sanitary Dist.	227.35	-	227.35
60-6028	Eugene Rural Fire Protection District	7,206.08	-	7,206.08
45-4004	Eugene School District 4J	2,302,883.76	-	2,302,883.76
69-6925	Fern Ridge Library District	12,793.67	-	12,793.67
45-4028	Fern Ridge School District 281 RVICE BUILDING / 125 EAST 8TH AVENUE /	FUGENE OR 97401 / 1218-1-63-33-1-1	41) 682-6743	118,163.33
	- LODEIO GENVIOL DOILDING / 123 EAGT 6111 AVENUE /	2002112, OK 074017 (041) 002-41887 FAX (8	, 302 01 30	·



Fund-Code	<u>District Name</u>	Tax Distribution	CG UR Taxes	<u>Total</u>
68-6830	Fertile District Improvement	27.84	-	27.84
67-6710	Glenwood Water District	3,196.11	-	3,196.11
60-6032	Goshen Rural Fire Protection District	10,150.88	-	10,150.88
60-6048	Pleasant Hill Rural Fire Protection District	7,433.67	-	7,433.67
45-4155	Harrisburg School District 7	3,399.08	-	3,399.08
45-4055	Harrisburg School District/Wyatt HARRISBURG SCHOOL DISTRICT	0.01	-	0.01
47-4111		1,103.64	<u>-</u>	1,103.64
60-6034	Hazeldell Fire District	2,961.07	-	2,961.07
67-6715	Heceta Water District	2.02	-	2.02
60-6036	Junction City Rural Fire Protection District	25,029.44	-	25,029.44
45-4069	Junction City School District 69	131,044.76	-	131,044.76
68-6835	Junction City Water Control District	5,172.38	-	5,172.38
68-6836	Junction City Water Control District-SPECIAL	636.16	-	636.16
60-6039	Lake Creek Rural Fire Protection District	2,196.01	-	2,196.01
48-4180	Lane Community College	586,488.91	-	586,488.91
24-1789	LANE COUNTY General Fund	789,454.22	0.01	789,454.23
24-1900	LANE COUNTY General Fund (Late file penalty)	7,835.70	-	7,835.70
290-170 36-1706	Lane County Local Option Lane County General Obligation Bonds	339,789.11 61.01	-	339,789.11 61.01
56-0001	CAFR Interest Tier 1&2	112,278.67	-	112,278.67
24-0109	Lane County Misc Fees	131,263.32	-	131,263.32
242-576	Lane County Ext Svc Local Option - OSU	9,334.01	-	9,334.01
60-6040	Lane Fire Authority	86,249.01	-	86,249.01
60-6030	Lane County Fire District #1	144.96	-	144.96
69-6950	Lane Library District	7,911.75	-	7,911.75
45-4143	Lincoln County School District 143	4,612.09	-	4,612.09
45-4170	Linn-Benton-Lincoln ESD	549.97	-	549.97
60-6042	Lorane Rural Fire Protection District	1,968.28	-	1,968.28
60-6044	Lowell Rural Fire Protection District	9,072.66	-	9,072.66
57-0000	Manufactured Structure Ombudsman Fee	825.10	-	825.10
60-6060	Mapleton Fire Department	1,665.64	-	1,665.64
45-4032	Mapleton School District 32	15,801.52	-	15,801.52
67-6725	Marcola Water District	230.86	-	230.86
60-6072	McKenzie Fire & Rescue	29,158.92	-	29,158.92
62-6072	McKenzie RFPD - Bond	0.01	-	0.01
67-6727	McKenzie Palisades Water Supply Corp	118.29	-	118.29
45-4068	McKenzie School District 68	33,788.03	-	33,788.03
60-6045	Mohawk Valley Rural Fire Protection District	14,668.47	-	14,668.47
60-6046	Monroe Rural Fire Protection District	533.29	-	533.29
45-4102	Monroe School District 1J	1,420.08	-	1,420.08
64-0000	Noti Lighting	0.16	-	0.16
45-4076	Oakridge School District 76 PUBLIC SERVICE BUILDING / 125 EAST 8TH AVENUE /	29,589.90 ELIGENE OR 97401 / 15411 682,4190 / EAV	-	29,589.90
	FUBLIC SERVICE BUILDING / 129 EAST OTH AVENUE /	LOGENE, ON 314017 (341) 002-41337 FAX (OT1) 002-01 TO	



Fund-Code District Name		Tax Distribution	CG UR Taxes	<u>Total</u>
55-0000	Oregon Dept. of Forestry	5,178.23	-	5,178.23
55-0001	Oregon Dept. of Forestry	6,030.15	-	6,030.15
55-0002	Oregon Dept. of Forestry	8,520.41	-	8,520.41
55-0003	Oregon Dept. of Forestry	10,996.92	-	10,996.92
45-4001	Pleasant Hill School District 1	79,839.49	-	79,839.49
75-0000	Port of Siuslaw	5,953.30	-	5,953.30
67-6735	Rainbow Water & Fire District	27,615.74	-	27,615.74
70-7010	River Road Park & Rec District	35,513.97	-	35,513.97
68-6845	River Road Water Control Subdistrict 1	249.50	-	249.50
67-6740	River Road Water District	18,531.39	-	18,531.39
60-6052	Santa Clara Rural Fire Protection District	19,490.04	-	19,490.04
67-6900	Shangri La Water District	994.17	-	994.17
69-6975	Siuslaw Public Library District	18,328.16	-	18,328.16
60-6056	Siuslaw Rural Fire Protection District	48,926.97	-	48,926.97
45-4097	Siuslaw School District 97J	161,496.65	-	161,496.65
60-6065	South Lane Co. Fire & Rescue	66,764.32	0.01	66,764.33
60-6064	South Lane Co. Fire Protection District	0.16	-	0.16
60-6012	South Lane Co. Fire & Rescue(Creswell RFPD)	0.11	-	0.11
45-4045	South Lane School District 45J	185,107.11	0.04	185,107.15
45-4019	Springfield School District 19	622,141.87	-	622,141.87
60-6068	Swisshome Deadwood Rural Fire Protection District	1,397.27	-	1,397.27
60-6075	Upper McKenzie Rural Fire Protection District	4,523.52	-	4,523.52
50-5043	Urban Renewal-City of Florence	9,842.16	-	9,842.16
50-5061	Veneta Urban Renewal Agency	13,919.34	-	13,919.34
65-0000	Western Lane Ambulance District	28,736.15	-	28,736.15
60-6080	Willakenzie Rural Fire Protection District	10,639.89	-	10,639.89
70-7020	Willamalane Park & Rec District	205,462.87	-	205,462.87
60-6084	Zumwalt Rural Fire Protection District	5,818.81	-	5,818.81
Total Total Sched	uled Tax Distribution (Report Total):	10,545,770.77	0.12 10,545,770.89	10,545,770.89

Amount to be Distributed	Current Pay Period		\$	0.12
	No Row River Urbar	n Renewal		
City of Cottons Crays Links	n Denoval Dietribution			
City of Cottage Grove Urba	n Renewal Distribution	Dorsont of		Λ
Taxing District		Percent of Total		Amount Distributed
Lane County Lane County Bond	24-1789	7.7604103% 0.9488338%	\$	0.01
City of Cottage Grove	50-5010	37.6645500%		0.06
Lane Community College LCC Bond	48-4180	3.7800708% 1.5868848%	'	-
Lane ESD	05-0000	1.3628038%		-
South Lane School Dist. South Lane SD Bond	45-4045	29.0218586% 11.5642936%	'	0.03 0.01
South Lane RFPD	60-6065	6.3102943%		0.01
			\$	0.12
Any amount collected for the				
Has been added to the Fund	Revenue Distribution for yo	our LGP or Bank	Deposit Total	



Run: 6/3/2021 8:00:55 AM

LANE COUNTY

Fund Revenue Distribution For Period

District Fund Account	Description	Year	Period Revenue
LANE COUNTY			
24-1789 LANE COUNTY			
24-1789-27101	Revenue	2020	\$723,903.48
		2019	\$23,505.91
		2018	\$15,350.06
		2017	\$10,458.88
		2016	\$1,128.11
		2015	\$160.46
		2014	\$93.86
		2013	\$38.86
		2012	\$45.78
		2011	\$50.39
		2010	\$67.14
		2009	\$26.75
		2008	\$6.61
		2006	\$4.45
		2005	\$7.07
		2003	\$2.38
		1997	\$8.48
24-1789-27102	Interest Revenue	2020	\$2,807.19
		2019	\$3,287.28
		2018	\$3,832.91
		2017	\$3,782.18
		2016	\$550.15
		2015	\$93.16
		2014	\$64.17
		2013	\$31.20
		2012	\$41.75
		2011	\$51.36
		2010	\$75.82
		2009	\$32.47
		2008	\$8.91
		2006	\$7.04
		2005	\$11.82
		2003	\$4.43
24-1789-27103	Refund Interest Revenue	2021	(\$86.29)
		Fund Total:	\$789,454.22
24-1900 LATE FILING PENALTIES		i una rotai.	Ψ105,454.22
24-1900-27101	Revenue	2020	\$7,298.50
		2019	\$204.96
		2018	\$124.39
		2017	\$74.30
		2016	\$8.46
		2015	\$1.10
		2014	\$0.64
		2013	\$0.26
		2012	\$0.33
		2012	\$0.42
		2010	\$0.42
		2009	\$0.60 \$0.24
		2008	\$0.05 \$0.03
		2006	\$0.03
		2005	\$0.06



Fund Revenue Distribution For Period

District	Fund	Account	Description	Year	Period Revenue
		24-1900-27101	Revenue	2003	\$0.01
		24-1900-27102	Interest Revenue	2020	\$28.29
				2019	\$28.65
				2018	\$31.05
				2017	\$26.88
				2016	\$4.12
				2015	\$0.63
				2014	\$0.44
				2013	\$0.21
				2012	\$0.29
				2011	\$0.43
				2010	\$0.68
				2009	\$0.30
				2008	\$0.08
				2006	\$0.05
				2005	\$0.10
				2003	\$0.02
		24-1900-27103	Refund Interest Revenue	2021	(\$0.87)
				Fund Total:	
	242-57	66015 LANE COUNTY EXT SV	C L OCAL OPTION	Fund Total:	\$7,835.70
	242-31	242-5766015-27101	Revenue	2020	\$8,569.46
		242-3700013-27101	Revenue		
				2019	\$278.09
				2018	\$181.47
				2017	\$123.88
				2016	\$13.35
		242-5766015-27102	Interest Revenue	2020	\$33.25
				2019	\$38.89
				2018	\$45.32
				2017	\$44.81
				2016	\$6.51
		242-5766015-27103	Refund Interest Revenue	2021	(\$1.02)
				Fund Total:	\$9,334.01
	290-17		TION		
		290-1706-27101	Revenue	2020	\$314,214.72
				2019	\$10,195.90
				2018	\$6,231.68
				2017	\$3,138.89
				2016	\$338.00
				2015	\$69.20
				2014	\$40.32
				2013	\$16.53
		290-1706-27102	Interest Revenue	2020	\$1,218.49
				2019	\$1,425.89
				2018	\$1,556.05
				2017	\$1,135.06
				2016	\$164.83
				2015	\$40.17
				2014	\$27.55
				2013	\$13.28
		290-1706-27103	Refund Interest Revenue	2021	(\$37.45)
				-	
				Fund Total:	\$339,789.11



Fund Revenue Distribution For Period

District	Fund	Account	Description	Year	Period Revenue
		36-1706-27101	Revenue	2014	\$7.71
				2013	\$3.29
				2012	\$3.98
				2011	\$4.54
				2010	\$5.92
				2009	\$2.46
				2008	\$0.63
				2006	\$0.45
				2005	\$0.72
				2003	\$0.30
				1997	\$1.82
		36-1706-27102	Interest Revenue	2014	\$5.29
				2013	\$2.64
				2012	\$3.65
				2011	\$4.62
				2010	\$6.68
				2009	\$3.00
				2008	\$0.85
				2006	\$0.72
				2005	\$1.20
				2003	\$0.54
				Fund Total:	\$61.01
	64-0000		Davisavia	2010	CO 44
		64-0000-27101	Revenue	2018	\$0.14
				2016	\$0.02
				Fund Total:	\$0.16
				District Total:	\$1,146,474.21
				Totals by Year: 2021	(\$125.63)
				2020	\$1,058,073.38
				2019	\$38,965.57
				2018	\$27,353.07
				2017	\$18,784.88
				2016	\$2,213.55
				2015	\$364.72
				2014	\$239.98
				2013	\$106.27
				2012	\$95.78
				2011	\$111.76
				2010	\$156.84
				2009	\$65.22
				2008	\$17.13
				2006	\$12.74
				2005	\$20.97
				2003	\$7.68
				1997	\$10.30



Fund Revenue Distribution For Period

District Fund	Account	Description	Year	Period Revenue
LANE COUNTY	- MISCELLANEOUS REVENUE			
01-90	00 PREPAYMENTS			
	01-9000-27101-011	Prepay Suspense	2021	\$583.27
	01-9000-27101-025	Prepay Farm Deferrals	2021	\$21,515.3
	01-9000-27101-033	Prepay Clerical Error	2021	\$2,731.13
			Fund Total:	\$24,829.7
1001	REFUNDS & OVER/SHORT			
	01-0000-11002	Over and Short	2021	\$128.9
	01-0000-27105	Refund	2021	\$97,421.0
			Fund Total:	\$97,549.9
24-00	00 LC - REVENUE			
	24-0000-27101	Revenue	2019	\$100.0
			2018	\$160.0
			2017	\$100.00
			2016	\$3,256.0
			2015	\$62.3
			2014	\$40.00
			2013	\$20.0
			2012	\$20.0
			2011	\$46.4
			2010	\$20.0
			2009	\$20.0
			2008	\$15.0
			2005	\$15.0
	24-2710450-46652	Warrant Recording Fee Revenue	2019	\$160.00
			2018	\$256.00
			2017	\$160.00
			2016	\$96.00
			2015	\$96.0
			2014	\$64.0
			2013	\$32.0
			2012	\$32.0
			2011	\$74.2
			2010	\$32.0
			2009	\$32.0
	04.0740400.40050	HOOD December 5 - December 1	2008	\$32.00
	24-2710460-46652	HCSD Recording Fee Revenue	2016	\$63.00
			2015	\$63.00
			2014	\$42.00
			2013	\$21.0
			2012	\$16.00
			2011 2010	\$37.13 \$16.00
			2010	\$16.0 \$16.0
24-010	09 LC - MISC FEES		Fund Total:	\$5,215.18
	24-0109-43350-020	Late Filing Fees	2021	\$774.9
	24-0109-43370-040	Foreclosure Fee	2016	\$200.00
		-	2015	\$225.00
	24-0109-44450-020	Public Information(PTM)	2021	\$1,398.50
	24-0109-44450-080	Public Information(Appraisal)	2021	\$85.00
	24-0109-46684-020	` ' ' '	2021	\$600.00



Fund Revenue Distribution For Period

From 05-01-2021 To 05-31-2021

District	Fund	Account	Description	Year	Period Revenue
		24-0109-48985-040	Bank Return Item Fee	2020	\$385.00
			Fun	d Total:	\$3,668.45
			Distric	t Total:	\$131,263.32
			Totals by Year:	2021	\$125,238.14
				2020	\$385.00
				2019	\$260.00
				2018	\$416.00
				2017	\$260.00
				2016	\$3,615.06
				2015	\$446.33
				2014	\$146.00
				2013	\$73.00
				2012	\$68.00
				2011	\$157.79
				2010	\$68.00
				2009	\$68.00

2008

2005

\$47.00

\$15.00



Fund Revenue Distribution For Period

District	Fund	Account	Description	Year	Period Revenue
STATE (OF OREG	ON			
	56-0000	CAFR INTEREST TIER 1			
		56-0000-27102	Interest Revenue	2020	\$16,982.58
				2019	\$19,291.11
				2018	\$22,060.71
				2017	\$21,299.18
				2016	\$2,692.79
				2015	\$533.06
				2014	\$371.84
				2013	\$179.54
				2012	\$227.26
				2011	\$283.06
				2010	\$423.93
				2009	\$185.38
				2008	\$49.85
				2006	\$40.12
				2005	\$67.58
				2003	\$25.02
				Fund Total:	\$84,713.01
	56-0001	CAFR INTEREST TIER 2			
		56-0001-27102	Interest Revenue	2020	\$5,435.11
				2019	\$6,242.95
				2018	\$7,222.73
				2017	\$6,982.09
				2016	\$886.94
				2015	\$174.63
				2014	\$121.71
				2013	\$59.39
				2012	\$77.99
				2011	\$95.40
				2010	\$143.63
				2009	\$62.00
				2008	\$16.24
				2006	\$13.33
				2005	\$22.90
				2003	\$8.62
				Fund Total:	\$27,565.66



Fund Revenue Distribution For Period

From 05-01-2021 To 05-31-2021

District	Fund	Account	Description		Year	Period Revenue
				Distric	t Total:	\$112,278.67
			Totals	by Year:	2020	\$22,417.69
					2019	\$25,534.06
					2018	\$29,283.44
					2017	\$28,281.27
					2016	\$3,579.73
					2015	\$707.69
					2014	\$493.55
					2013	\$238.93
					2012	\$305.25
					2011	\$378.46
					2010	\$567.56
					2009	\$247.38
					2008	\$66.09
					2006	\$53.45

2005

2003

\$90.48

\$33.64



Fund Revenue Distribution For Period

From 05-01-2021 To 05-31-2021

District	Fund	Account	Description	Year	Period Revenue
CITY OF	COBUR	G			
	50-500	5 CITY OF COBURG			
		50-5005-27101	Revenue	2020	\$13,552.66
				2019	\$428.83
				2018	\$259.56
				2017	\$167.93
				2016	\$18.13
				2015	\$2.54
				2014	\$1.22
				2013	\$0.53
				2012	\$0.70
				2011	\$0.78
				2010	\$1.07
				2009	\$0.43
				2008	\$0.11
				2006	\$0.08
				2005	\$0.13
				2003	\$0.04
				1997	\$0.12
		50-5005-27102	Interest Revenue	2020	\$33.36
				2019	\$38.52
				2018	\$41.60
				2017	\$39.01
				2016	\$6.09
				2015	\$0.93
				2014	\$0.51
				2013	\$0.26
				2012	\$0.40
				2011	\$0.50
				2010	\$0.76
				2009	\$0.32
				2008	\$0.09
				2006	\$0.08
				2005	\$0.13
				2003	\$0.05
		50-5005-27103	Refund Interest Revenue	2021	(\$1.62)

\$14,595.85

Fund Total:



Fund Revenue Distribution For Period

From 05-01-2021 To 05-31-2021

District Fund Description Year **Period Revenue** Account **District Total:** \$14,595.85 Totals by Year: 2021 (\$1.62)2020 \$13,586.02 2019 \$467.35 2018 \$301.16 2017 \$206.94 2016 \$24.22 2015 \$3.47 2014 \$1.73 2013 \$0.79 2012 \$1.10 2011 \$1.28 2010 \$1.83 2009 \$0.75 2008 \$0.20 \$0.16 2006

2005

2003

1997

\$0.26

\$0.09



Fund Revenue Distribution For Period

District	Fund	Account	Description	Year	Period Revenue
CITY OF	COTTAC	GE GROVE			
	50-5010	CITY OF COTTAGE GROVE			
		50-5010-27101	Revenue	2020	\$82,059.25
				2019	\$2,649.26
				2018	\$1,727.96
				2017	\$1,177.00
				2016	\$127.90
				2015	\$18.20
				2014	\$10.71
				2013	\$4.42
				2012	\$5.25
				2011	\$5.94
				2010	\$7.88
				2009	\$3.09
				2008	\$0.77
				2006	\$0.50
				2005	\$0.81
				2003	\$0.21
				1997	\$1.27
		50-5010-27102	Interest Revenue	2020	\$201.97
				2019	\$237.89
				2018	\$276.83
				2017	\$273.47
				2016	\$43.01
				2015	\$6.72
				2014	\$4.64
				2013	\$2.26
				2012	\$3.02
				2011	\$3.84
				2010	\$5.65
				2009	\$2.37
				2008	\$0.66
				2006	\$0.50
				2005	\$0.85
				2003	\$0.25
		50-5010-27103	Refund Interest Revenue	2021	(\$9.78)
				Fund Total:	\$88,854.57



Fund Revenue Distribution For Period

From 05-01-2021 To 05-31-2021

District Fund Description Year **Period Revenue** Account **District Total:** \$88,854.57 Totals by Year: 2021 (\$9.78) 2020 \$82,261.22 2019 \$2,887.15 2018 \$2,004.79 2017 \$1,450.47 \$170.91 2016 2015 \$24.92 2014 \$15.35 2013 \$6.68 2012 \$8.27 2011 \$9.78 2010 \$13.53 2009 \$5.46 2008 \$1.43 2006 \$1.00

2005

2003

1997

\$1.66

\$0.46

\$1.27



Fund Revenue Distribution For Period

District	Fund	Account	Description	Year	Period Revenue
CITY OF	CRESW	/ELL			
	50-501	5 CITY OF CRESWELL			
		50-5015-27101	Revenue	2020	\$17,610.52
				2019	\$577.25
				2018	\$372.78
				2017	\$250.15
				2016	\$26.95
				2015	\$3.80
				2014	\$2.23
				2013	\$0.93
				2012	\$1.09
				2011	\$1.18
				2010	\$1.56
				2009	\$0.61
				2008	\$0.15
				2006	\$0.09
				2005	\$0.14
				2003	\$0.04
				1997	\$0.10
		50-5015-27102	Interest Revenue	2020	\$43.33
				2019	\$51.84
				2018	\$59.71
				2017	\$58.11
				2016	\$9.06
				2015	\$1.38
				2014	\$0.95
				2013	\$0.48
				2012	\$0.65
				2011	\$0.77
				2010	\$1.13
				2009	\$0.47
				2008	\$0.13
				2006	\$0.09
				2005	\$0.15
				2003	\$0.05
		50-5015-27103	Refund Interest Revenue	2021	(\$2.10)
				Fund Total:	\$19,075.77



Fund Revenue Distribution For Period

From 05-01-2021 To 05-31-2021

District Fund Description Year **Period Revenue** Account **District Total:** \$19,075.77 Totals by Year: 2021 (\$2.10) 2020 \$17,653.85 2019 \$629.09 2018 \$432.49 2017 \$308.26 2016 \$36.01 2015 \$5.18 2014 \$3.18 2013 \$1.41 2012 \$1.74 2011 \$1.95 2010 \$2.69 2009 \$1.08 2008 \$0.28 \$0.18 2006

2005

2003

1997

\$0.29

\$0.09



Fund Revenue Distribution For Period

District	Fund	Account	Description	Year	Period Revenue
CITY OF	EUGEN	 E			
	50-5030	CITY OF EUGENE			
		50-5030-27101	Revenue	2020	\$2,136,221.34
				2019	\$69,062.26
				2018	\$45,454.72
				2017	\$30,228.58
				2016	\$3,275.04
				2015	\$463.48
				2014	\$268.69
				2013	\$112.11
				2012	\$131.72
				2011	\$144.78
				2010	\$200.20
				2009	\$81.14
				2008	\$18.37
				2006	\$14.01
				2005	\$22.92
				2003	\$7.75
				1997	\$22.36
		50-5030-27102	Interest Revenue	2020	\$5,257.83
				2019	\$6,201.32
				2018	\$7,282.63
				2017	\$7,022.48
				2016	\$1,101.24
				2015	\$170.81
				2014	\$116.52
				2013	\$57.00
				2012	\$76.11
				2011	\$93.52
				2010	\$143.23
				2009	\$62.37
				2008	\$15.79
				2006	\$13.93
				2005	\$24.22
				2003	\$9.13
		50-5030-27103	Refund Interest Revenue	2021	(\$254.63)
				Fund Total:	\$2,313,122.97



Fund Revenue Distribution For Period

From 05-01-2021 To 05-31-2021

District Fund Description **Period Revenue** Account Year **District Total:** \$2,313,122.97 Totals by Year: 2021 (\$254.63) 2020 \$2,141,479.17 2019 \$75,263.58 2018 \$52,737.35 2017 \$37,251.06 \$4,376.28 2016 2015 \$634.29 \$385.21 2014 2013 \$169.11 2012 \$207.83 2011 \$238.30 2010 \$343.43 2009 \$143.51 2008 \$34.16 2006 \$27.94

2005

2003

1997

\$47.14

\$16.88

\$22.36



Fund Revenue Distribution For Period

District	Fund	Account	Description	Year	Period Revenue
CITY OF	FLORE	NCE			_
	50-503	5 CITY OF FLORENCE			
		50-5035-27101	Revenue	2020	\$47,444.68
				2019	\$1,542.18
				2018	\$1,006.51
				2017	\$691.97
				2016	\$75.33
				2015	\$10.79
				2014	\$6.70
				2013	\$2.94
				2012	\$3.03
				2011	\$3.39
				2010	\$5.15
				2009	\$2.03
				2008	\$0.51
				2006	\$0.34
				2005	\$0.53
				2003	\$0.18
				1997	\$0.73
		50-5035-27102	Interest Revenue	2020	\$116.79
				2019	\$138.49
				2018	\$161.27
				2017	\$160.74
				2016	\$25.33
				2015	\$3.98
				2014	\$2.91
				2013	\$1.50
				2012	\$1.76
				2011	\$2.20
				2010	\$3.70
				2009	\$1.56
				2008	\$0.43
				2006	\$0.34
				2005	\$0.56
				2003	\$0.21
		50-5035-27103	Refund Interest Revenue	2021	(\$5.66)
				Fund Total:	\$51,413.10



Fund Revenue Distribution For Period

From 05-01-2021 To 05-31-2021

District Fund Description Year **Period Revenue** Account **District Total:** \$51,413.10 Totals by Year: 2021 (\$5.66)2020 \$47,561.47 2019 \$1,680.67 2018 \$1,167.78 2017 \$852.71 \$100.66 2016 2015 \$14.77 2014 \$9.61 2013 \$4.44 2012 \$4.79 2011 \$5.59 2010 \$8.85 2009 \$3.59 2008 \$0.94 2006 \$0.68

2005

2003

1997

\$1.09

\$0.39



Fund Revenue Distribution For Period

District	Fund	Account	Description	Year	Period Revenue
CITY OF	JUNCTI	ON CITY			_
	50-5040	CITY OF JUNCTION CITY			
		50-5040-27101	Revenue	2020	\$47,340.69
				2019	\$1,554.33
				2018	\$983.08
				2017	\$652.19
				2016	\$69.89
				2015	\$9.89
				2014	\$5.74
				2013	\$2.37
				2012	\$2.77
				2011	\$3.02
				2010	\$3.98
				2009	\$1.55
				2008	\$0.38
				2006	\$0.23
				2005	\$0.38
				2003	\$0.12
				1997	\$0.45
		50-5040-27102	Interest Revenue	2020	\$116.54
				2019	\$139.57
				2018	\$157.51
				2017	\$151.52
				2016	\$23.51
				2015	\$3.65
				2014	\$2.48
				2013	\$1.19
				2012	\$1.63
				2011	\$1.96
				2010	\$2.87
				2009	\$1.19
				2008	\$0.32
				2006	\$0.24
				2005	\$0.40
				2003	\$0.15
		50-5040-27103	Refund Interest Revenue	2021	(\$5.64)
				Fund Total:	\$51,230.15



Fund Revenue Distribution For Period

From 05-01-2021 To 05-31-2021

District Fund Description Year **Period Revenue** Account **District Total:** \$51,230.15 Totals by Year: 2021 (\$5.64)2020 \$47,457.23 2019 \$1,693.90 2018 \$1,140.59 2017 \$803.71 2016 \$93.40 2015 \$13.54 2014 \$8.22 2013 \$3.56 2012 \$4.40 2011 \$4.98 2010 \$6.85 2009 \$2.74 2008 \$0.70 2006 \$0.47

2005

2003

1997

\$0.78

\$0.27



Fund Revenue Distribution For Period

District	Fund	Account	Description	Year	Period Revenue
CITY OF	LOWEL	L			
	50-504	CITY OF LOWELL			
		50-5045-27101	Revenue	2020	\$2,493.76
				2019	\$81.79
				2018	\$53.14
				2017	\$36.56
				2016	\$3.98
				2015	\$0.55
				2014	\$0.32
				2013	\$0.13
				2012	\$0.16
				2011	\$0.17
				2010	\$0.24
				2009	\$0.09
				2008	\$0.02
				2006	\$0.01
				2005	\$0.02
				2003	\$0.01
				1997	\$0.03
		50-5045-27102	Interest Revenue	2020	\$6.11
				2019	\$7.33
				2018	\$8.52
				2017	\$8.47
				2016	\$1.33
				2015	\$0.21
				2014	\$0.14
				2013	\$0.07
				2012	\$0.09
				2011	\$0.11
				2010	\$0.17
				2009	\$0.06
				2008	\$0.02
				2006	\$0.01
				2005	\$0.02
				2003	\$0.01
		50-5045-27103	Refund Interest Revenue	2021	(\$0.29)
				Fund Total:	\$2,703.36



Fund Revenue Distribution For Period

From 05-01-2021 To 05-31-2021

istrict	Fund	Account	Description	Year	Period Revenue
				District Total:	\$2,703.36
				Totals by Year: 2021	(\$0.29)
				2020	\$2,499.87
				2019	\$89.12
				2018	\$61.66
				2017	\$45.03
				2016	\$5.31
				2015	\$0.76
				2014	\$0.46
				2013	\$0.20
				2012	\$0.25
				2011	\$0.28
				2010	\$0.41
				2009	\$0.15
				2008	\$0.04
				2006	\$0.02
				1	

2005

2003

1997

\$0.04

\$0.02



Fund Revenue Distribution For Period

District	Fund	Account	Description	Year	Period Revenue
CITY OF	OAKRII	DGE			
	50-505	CITY OF OAKRIDGE			
		50-5050-27101	Revenue	2020	\$18,344.64
				2019	\$600.92
				2018	\$387.87
				2017	\$265.50
				2016	\$28.72
				2015	\$4.09
				2014	\$2.59
				2013	\$1.07
				2012	\$1.28
				2011	\$1.45
				2010	\$1.94
				2009	\$0.77
				2008	\$0.19
				2006	\$0.13
				2005	\$0.20
				2003	\$0.07
				1997	\$0.30
		50-5050-27102	Interest Revenue	2020	\$45.14
				2019	\$53.95
				2018	\$62.13
				2017	\$61.67
				2016	\$9.66
				2015	\$1.48
				2014	\$1.13
				2013	\$0.56
				2012	\$0.76
				2011	\$0.94
				2010	\$1.41
				2009	\$0.60
				2008	\$0.16
				2006	\$0.13
				2005	\$0.22
				2003	\$0.08
		50-5050-27103	Refund Interest Revenue	2021	(\$2.19)
				Fund Total:	\$19,879.56



Fund Revenue Distribution For Period

From 05-01-2021 To 05-31-2021

District Fund Description Year **Period Revenue** Account **District Total:** \$19,879.56 Totals by Year: 2021 (\$2.19)2020 \$18,389.78 2019 \$654.87 2018 \$450.00 2017 \$327.17 2016 \$38.38 2015 \$5.57 2014 \$3.72 2013 \$1.63 2012 \$2.04 2011 \$2.39 2010 \$3.35 2009 \$1.37 2008 \$0.35 2006 \$0.26

2005

2003

1997

\$0.42

\$0.15



Fund Revenue Distribution For Period

District	Fund	Account	Description	Year	Period Revenue
CITY OF	F SPRING	GFIELD			
	50-505	5 CITY OF SPRINGFIELD			
		50-5055-27101	Revenue	2020	\$569,285.25
				2019	\$18,914.12
				2018	\$11,587.08
				2017	\$7,789.52
				2016	\$858.75
				2015	\$121.64
				2014	\$76.54
				2013	\$31.41
				2012	\$36.89
				2011	\$40.51
				2010	\$53.85
				2009	\$21.62
				2008	\$5.34
				2006	\$3.05
				2005	\$4.78
				2003	\$1.65
				1997	\$5.24
		50-5055-27102	Interest Revenue	2020	\$1,401.17
				2019	\$1,698.38
				2018	\$1,856.44
				2017	\$1,809.63
				2016	\$288.73
				2015	\$44.86
				2014	\$33.23
				2013	\$16.01
				2012	\$21.36
				2011	\$26.20
				2010	\$38.60
				2009	\$16.68
				2008	\$4.37
				2006	\$3.06
				2005	\$5.06
				2003	\$1.94
		50-5055-27103	Refund Interest Revenue	2021	(\$67.85)
				Fund Total:	\$616,035.11



Fund Revenue Distribution For Period

From 05-01-2021 To 05-31-2021

District Fund Description **Period Revenue** Account Year **District Total:** \$616,035.11 Totals by Year: 2021 (\$67.85)2020 \$570,686.42 2019 \$20,612.50 2018 \$13,443.52 2017 \$9,599.15 \$1,147.48 2016 2015 \$166.50 2014 \$109.77 2013 \$47.42 2012 \$58.25 2011 \$66.71 2010 \$92.45 2009 \$38.30 2008 \$9.71 2006 \$6.11

2005

2003

1997

\$9.84

\$3.59

\$5.24



Fund Revenue Distribution For Period

District	Fund	Account	Description	Year	Period Revenue
CITY OF	VENET	4			
	50-506	CITY OF VENETA			
		50-5060-27101	Revenue	2020	\$27,973.89
				2019	\$905.07
				2018	\$590.86
				2017	\$409.61
				2016	\$43.33
				2015	\$6.17
				2014	\$3.60
				2013	\$1.47
				2012	\$1.84
				2011	\$2.05
				2010	\$2.66
				2009	\$0.99
				2008	\$0.24
				2006	\$0.15
				2005	\$0.21
				2003	\$0.06
				1997	\$0.22
		50-5060-27102	Interest Revenue	2020	\$68.83
				2019	\$81.25
				2018	\$94.65
				2017	\$95.15
				2016	\$14.58
				2015	\$2.28
				2014	\$1.56
				2013	\$0.75
				2012	\$1.06
				2011	\$1.32
				2010	\$1.91
				2009	\$0.76
				2008	\$0.21
				2006	\$0.15
				2005	\$0.23
				2003	\$0.07
		50-5060-27103	Refund Interest Revenue	2021	(\$3.33)
				Fund Total:	\$30,303.85



Fund Revenue Distribution For Period

From 05-01-2021 To 05-31-2021

District Fund Description Year **Period Revenue** Account **District Total:** \$30,303.85 Totals by Year: 2021 (\$3.33)2020 \$28,042.72 2019 \$986.32 2018 \$685.51 2017 \$504.76 2016 \$57.91 2015 \$8.45 2014 \$5.16 2013 \$2.22 2012 \$2.90 2011 \$3.37 2010 \$4.57 2009 \$1.75 2008 \$0.45 2006 \$0.30

2005

2003

1997

\$0.44

\$0.13



Fund Revenue Distribution For Period

District	Fund	Account	Description	Year	Period Revenue
CITY OF	WESTF	IR			
	50-506	CITY OF WESTFIR			
		50-5065-27101	Revenue	2020	\$2,207.62
				2019	\$72.26
				2018	\$46.93
				2017	\$32.56
				2016	\$3.70
				2015	\$0.51
				2014	\$0.30
				2013	\$0.12
				2012	\$0.13
				2011	\$0.15
				2010	\$0.20
				2009	\$0.07
				2008	\$0.02
				2006	\$0.01
				2005	\$0.02
				2003	\$0.01
				1997	\$0.03
		50-5065-27102	Interest Revenue	2020	\$5.43
				2019	\$6.50
				2018	\$7.54
				2017	\$7.57
				2016	\$1.22
				2015	\$0.20
				2014	\$0.13
				2013	\$0.06
				2012	\$0.08
				2011	\$0.10
				2010	\$0.16
				2009	\$0.06
				2008	\$0.02
				2006	\$0.01
				2005	\$0.02
				2003	\$0.01
		50-5065-27103	Refund Interest Revenue	2021	(\$0.26)
				Fund Total:	\$2,393.49



Fund Revenue Distribution For Period

From 05-01-2021 To 05-31-2021

trict Fu	ınd	Account	Description	Year	Period Revenue
			District 1	Total:	\$2,393.49
			Totals by Year: 2	2021	(\$0.26)
				2020	\$2,213.05
				2019	\$78.76
				2018	\$54.47
				2017	\$40.13
				2016	\$4.92
				2015	\$0.71
				2014	\$0.43
				2013	\$0.18
				2012	\$0.21
				2011	\$0.25
				2010	\$0.36
				2009	\$0.13
				2008	\$0.04
				2006	\$0.02

\$0.04

\$0.02

\$0.03

2005 2003

1997



Fund Revenue Distribution For Period

District Fund Account	Description	Year	Period Revenue
EUG TAX 13			
50-5036 EUG TAX 13			
50-5036-27101	Revenue	1997	\$0.01
		Fund Total:	\$0.01
		District Total:	\$0.01
		Totals by Year: 1997	\$0.01



Fund Revenue Distribution For Period

District Fund Account	Description	Year	Period Revenue
EUG93-06TD			
50-5039 EUG93-06TD			
50-5039-27101	Revenue	1997	\$0.01
		Fund Total:	\$0.01
		District Total:	\$0.01
		Totals by Year: 1997	\$0.01



Fund Revenue Distribution For Period

District Fund Account	Description	Year	Period Revenue			
EUGENE TD93-06						
50-5038 EUGENE	ГD93-06					
50-5038-271	01 Revenue	1997	\$0.02			
		Fund Total:	\$0.02			
		District Total:	\$0.02			
		Totals by Year: 1997	\$0.02			



Fund Revenue Distribution For Period

District Fund	d Account	Description	Year	Period Revenue
BAILEY SPEN	CER RURAL FIRE PROTECTION	N DIS		
60-6	004 BAILEY SPENCER RFPD			
	60-6004-27101	Revenue	2020	\$2,395.21
			2019	\$78.54
			2018	\$51.49
			2017	\$34.88
			2016	\$3.73
			2015	\$0.51
			2014	\$0.30
			2013	\$0.12
			2012	\$0.15
			2011	\$0.15
			2010	\$0.20
			2009	\$0.07
			2008	\$0.02
			2006	\$0.01
			2005	\$0.02
			2003	\$0.01
			1997	\$0.03
	60-6004-27102	Interest Revenue	2020	\$5.89
			2019	\$7.03
			2018	\$8.26
			2017	\$8.10
			2016	\$1.24
			2015	\$0.20
			2014	\$0.13
			2013	\$0.06
			2012	\$0.08
			2011	\$0.10
			2010	\$0.16
			2009	\$0.06
			2008	\$0.02
			2006	\$0.01
			2005	\$0.02
			2003	\$0.01
	60-6004-27103	Refund Interest Revenue	2021	(\$0.28)
			Fund Total:	\$2,596.53



Fund Revenue Distribution For Period

From 05-01-2021 To 05-31-2021

District	Fund	Account	Description	Year	Period Revenue
				District Total:	\$2,596.53
				Totals by Year: 2021	(\$0.28)
				2020	\$2,401.10
				2019	\$85.57
				2018	\$59.75
				2017	\$42.98
				2016	\$4.97
				2015	\$0.71
				2014	\$0.43
				2013	\$0.18
				2012	\$0.23
				2011	\$0.25
				2010	\$0.36
				2009	\$0.13
				2008	\$0.04
				2006	\$0.02
				2005	\$0.04

2003

1997

\$0.02



Fund Revenue Distribution For Period

District	Fund	Account	Description	Year	Period Revenue
COBURG	G RURAL	FIRE PROTECTION DISTRICT			
	60-6008	COBURG RFPD			
		60-6008-27101	Revenue	2020	\$11,604.47
				2019	\$370.91
				2018	\$232.73
				2017	\$132.14
				2016	\$14.17
				2015	\$2.01
				2014	\$1.16
				2013	\$0.46
				2012	\$0.58
				2011	\$0.64
				2010	\$0.86
				2009	\$0.33
				2008	\$0.09
				2006	\$0.06
				2005	\$0.10
				2003	\$0.03
				1997	\$0.10
		60-6008-27102	Interest Revenue	2020	\$28.54
				2019	\$33.31
				2018	\$37.28
				2017	\$30.70
				2016	\$4.77
				2015	\$0.73
				2014	\$0.49
				2013	\$0.22
				2012	\$0.32
				2011	\$0.40
				2010	\$0.62
				2009	\$0.25
				2008	\$0.07
				2006	\$0.06
				2005	\$0.10
				2003	\$0.04
		60-6008-27103	Refund Interest Revenue	2021	(\$1.39)
				Fund Total:	\$12,497.35
	62-6008		_		
		62-6008-27101	Revenue	2017	\$16.85
				2016	\$1.61
				2015	\$0.23
				2014	\$0.17
				2013	\$0.07
				2012	\$0.10
				2011	\$0.12
				2010	\$0.16
				2009	\$0.07
				2008	\$0.02
				2006	\$0.01
				2005	\$0.03 \$0.01
				2003	\$0.01 \$0.01
		CO COOO 07400	Interest Dever	1997	\$0.01
		62-6008-27102	Interest Revenue	2017	\$3.90



Fund Revenue Distribution For Period

District	Fund	Account	Description	Year	Period Revenue
		62-6008-27102	Interest Revenue	2016	\$0.54
				2015	\$0.08
				2014	\$0.07
				2013	\$0.04
				2012	\$0.06
				2011	\$0.08
				2010	\$0.12
				2009	\$0.05
				2008	\$0.02
				2006	\$0.01
				2005	\$0.03
				2003	\$0.01
				Fund Total:	\$24.47
				District Total:	\$12,521.82
				Totals by Year: 2021	(\$1.39)
				2020	\$11,633.01
				2019	\$404.22
				2018	\$270.01
				2017	\$183.59
				2016	\$21.09
				2015	\$3.05
				2014	\$1.89
				2013	\$0.79
				2012	\$1.06
				2011	\$1.24
				2010	\$1.76
				2009	\$0.70
				2008	\$0.20
				2006	\$0.14
				2005	\$0.26
				2003	\$0.09
				1997	\$0.11



Fund Revenue Distribution For Period

District Fund Account	Description	Year	Period Revenue
CRESWELL RURAL FIRE PROTECTION 60-6012 CRESWELL RFPD			
60-6012-27101	Revenue	1997	\$0.11
		Fund Total:	\$0.11
		District Total:	\$0.11
		Totals by Year: 1997	\$0.11



Fund Revenue Distribution For Period

District	Fund	Account	Description	Year	Period Revenue
DEXTER	RURAL	FIRE PROTECTION DISTRICT			
	60-602	0 DEXTER RFPD			
		60-6020-27101	Revenue	2020	\$6,150.68
				2019	\$197.84
				2018	\$128.76
				2017	\$89.60
				2016	\$9.62
				2015	\$1.35
				2014	\$0.79
				2013	\$0.32
				2012	\$0.38
				2011	\$0.55
				2010	\$0.73
				2009	\$0.29
				2008	\$0.08
				2006	\$0.03
				2005	\$0.05
				2003	\$0.02
				1997	\$0.06
		60-6020-27102	Interest Revenue	2020	\$15.15
				2019	\$17.77
				2018	\$20.61
				2017	\$20.82
				2016	\$3.24
				2015	\$0.50
				2014	\$0.34
				2013	\$0.16
				2012	\$0.21
				2011	\$0.34
				2010	\$0.52
				2009	\$0.22
				2008	\$0.06
				2006	\$0.03
				2005	\$0.05
				2003	\$0.02
		60-6020-27103	Refund Interest Revenue	2021	(\$0.73)
				Fund Total:	\$6,660.46



Fund Revenue Distribution For Period

From 05-01-2021 To 05-31-2021

District Fund Description Year **Period Revenue** Account **District Total:** \$6,660.46 Totals by Year: 2021 (\$0.73) 2020 \$6,165.83 2019 \$215.61 2018 \$149.37 2017 \$110.42 2016 \$12.86 2015 \$1.85 2014 \$1.13 2013 \$0.48 2012 \$0.59 2011 \$0.89 2010 \$1.25 2009 \$0.51 2008 \$0.14 2006 \$0.06

2005

2003

1997

\$0.10

\$0.04



Fund Revenue Distribution For Period

District	Fund	Account	Description	Year	Period Revenue
EUGENE	RURAL	FIRE PROTECTION DISTRICT 1			
(60-6028	B EUGENE RFPD 1			
		60-6028-27101	Revenue	2020	\$6,655.04
				2019	\$214.91
				2018	\$141.01
				2017	\$95.51
				2016	\$10.33
				2015	\$1.46
				2014	\$0.82
				2013	\$0.31
				2012	\$0.32
				2011	\$0.32
				2010	\$0.43
				2009	\$0.18
				2008	\$0.04
				2006	\$0.04
				2005	\$0.06
				2003	\$0.02
				1997	\$0.08
		60-6028-27102	Interest Revenue	2020	\$16.36
				2019	\$19.31
				2018	\$22.60
				2017	\$22.19
				2016	\$3.48
				2015	\$0.53
				2014	\$0.36
				2013	\$0.16
				2012	\$0.18
				2011	\$0.21
				2010	\$0.29
				2009	\$0.14
				2008	\$0.05
				2006	\$0.04
				2005	\$0.07
				2003	\$0.02
		60-6028-27103	Refund Interest Revenue	2021	(\$0.79)
				Fund Total:	\$7,206.08



Fund Revenue Distribution For Period

From 05-01-2021 To 05-31-2021

District Fund Description Year **Period Revenue** Account **District Total:** \$7,206.08 Totals by Year: 2021 (\$0.79) 2020 \$6,671.40 2019 \$234.22 2018 \$163.61 2017 \$117.70 2016 \$13.81 2015 \$1.99 2014 \$1.18 2013 \$0.47 2012 \$0.50 2011 \$0.53 2010 \$0.72 2009 \$0.32 2008 \$0.09 2006 \$0.08

2005

2003

1997

\$0.13

\$0.04



Fund Revenue Distribution For Period

District Fund	Account	Description	Year	Period Revenue
GOSHEN RURA	L FIRE PROTECTION DISTRICT			
60-603				
	60-6032-27101	Revenue	2020	\$9,190.51
			2019	\$375.73
			2018	\$245.67
			2017	\$168.88
			2016	\$18.49
			2015	\$2.63
			2014	\$1.53
			2013	\$0.64
			2012	\$0.76
			2011	\$0.64
			2010	\$0.85
			2009	\$0.33
			2008	\$0.09
			2006	\$0.05
			2005	\$0.09
			2003	\$0.03
			1997	\$0.11
	60-6032-27102	Interest Revenue	2020	\$22.62
			2019	\$33.71
			2018	\$39.32
			2017	\$39.24
			2016	\$6.22
			2015	\$0.95
			2014	\$0.65
			2013	\$0.32
			2012	\$0.42
			2011	\$0.41
			2010	\$0.59
			2009	\$0.25
			2008	\$0.07
			2006	\$0.05
			2005	\$0.09
			2003	\$0.03
	60-6032-27103	Refund Interest Revenue	2021	(\$1.09)
			Fund Total:	\$10,150.88



Fund Revenue Distribution For Period

From 05-01-2021 To 05-31-2021

District Fund Description Year **Period Revenue** Account **District Total:** \$10,150.88 Totals by Year: 2021 (\$1.09)2020 \$9,213.13 2019 \$409.44 2018 \$284.99 2017 \$208.12 2016 \$24.71 2015 \$3.58 2014 \$2.18 2013 \$0.96 2012 \$1.18 2011 \$1.05 2010 \$1.44 2009 \$0.58 2008 \$0.16 \$0.10 2006

2005

2003

1997

\$0.18

\$0.06



Fund Revenue Distribution For Period

District	Fund	Account	Description	Year	Period Revenue
HAZELE	DELL RU	RAL FIRE PROTECTION DISTRICT			
	60-603	4 HAZELDELL RFPD			
		60-6034-27101	Revenue	2020	\$2,734.48
				2019	\$88.05
				2018	\$57.63
				2017	\$39.67
				2016	\$4.30
				2015	\$0.59
				2014	\$0.23
				2013	\$0.14
				2012	\$0.17
				2011	\$0.19
				2010	\$0.25
				2009	\$0.10
				2008	\$0.02
				2006	\$0.02
				2005	\$0.03
				2003	\$0.01
		60-6034-27102	Interest Revenue	2020	\$6.74
				2019	\$7.91
				2018	\$9.23
				2017	\$9.23
				2016	\$1.44
				2015	\$0.23
				2014	\$0.10
				2013	\$0.07
				2012	\$0.10
				2011	\$0.12
				2010	\$0.18
				2009	\$0.08
				2008	\$0.02
				2006	\$0.02
				2005	\$0.03
				2003	\$0.01
		60-6034-27103	Refund Interest Revenue	2021	(\$0.32)
				Fund Total:	\$2,961.07



Fund Revenue Distribution For Period

From 05-01-2021 To 05-31-2021

District	Fund	Account	Description	Year	Period Revenue
				District Total	sl: \$2,961.07
				Totals by Year: 2021	(\$0.32)
				2020	\$2,741.22
				2019	\$95.96
				2018	\$66.86
				2017	\$48.90
				2016	\$5.74
				2015	\$0.82
				2014	\$0.33
				2013	3 \$0.21
				2012	
				2011	
				2010	
				2009	
				2008	
				2006	

2005

2003

\$0.06



Fund Revenue Distribution For Period

District	Fund	Account	Description	Year	Period Revenue
JUNCTIO	ON CITY	RURAL FIRE PROTECTION DIST			
	60-6036	JUNCTION CITY RFPD			
		60-6036-27101	Revenue	2020	\$23,119.76
				2019	\$755.12
				2018	\$482.51
				2017	\$325.38
				2016	\$34.92
				2015	\$5.02
				2014	\$3.62
				2013	\$1.50
				2012	\$1.82
				2011	\$1.37
				2010	\$1.80
				2009	\$0.73
				2008	\$0.18
				2006	\$0.13
				2005	\$0.23
				2003	\$0.04
				1997	\$0.09
		60-6036-27102	Interest Revenue	2020	\$56.91
				2019	\$67.80
				2018	\$77.32
				2017	\$75.59
				2016	\$11.75
				2015	\$1.86
				2014	\$1.57
				2013	\$0.77
				2012	\$1.05
				2011	\$0.90
				2010	\$1.31
				2009	\$0.56
				2008	\$0.17
				2006	\$0.13
				2005	\$0.23
				2003	\$0.05
		60-6036-27103	Refund Interest Revenue	2021	(\$2.75)
				Fund Total:	\$25,029.44



Fund Revenue Distribution For Period

From 05-01-2021 To 05-31-2021

District Fund Description Year **Period Revenue** Account **District Total:** \$25,029.44 Totals by Year: 2021 (\$2.75) 2020 \$23,176.67 2019 \$822.92 2018 \$559.83 2017 \$400.97 \$46.67 2016 2015 \$6.88 2014 \$5.19 2013 \$2.27 2012 \$2.87 2011 \$2.27 2010 \$3.11 2009 \$1.29 2008 \$0.35 2006 \$0.26

2005

2003

1997

\$0.46

\$0.09



Fund Revenue Distribution For Period

District	Fund	Account	Description	Year	Period Revenue
LAKE CI	REEK RU	JRAL FIRE PROTECTION DIST			_
	60-6039	LAKE CREEK RFPD			
		60-6039-27101	Revenue	2020	\$2,025.69
				2019	\$66.09
				2018	\$42.85
				2017	\$30.18
				2016	\$3.32
				2015	\$0.46
				2014	\$0.27
				2013	\$0.11
				2012	\$0.13
				2011	\$0.14
				2010	\$0.19
				2009	\$0.07
				2008	\$0.02
				2006	\$0.01
				2005	\$0.02
				2003	\$0.01
				1997	\$0.03
		60-6039-27102	Interest Revenue	2020	\$4.98
				2019	\$5.94
				2018	\$6.85
				2017	\$7.00
				2016	\$1.12
				2015	\$0.17
				2014	\$0.12
				2013	\$0.06
				2012	\$0.08
				2011	\$0.09
				2010	\$0.13
				2009	\$0.06
				2008	\$0.02
				2006	\$0.01
				2005	\$0.02
				2003	\$0.01
		60-6039-27103	Refund Interest Revenue	2021	(\$0.24)
				Fund Total:	\$2,196.01



Fund Revenue Distribution For Period

From 05-01-2021 To 05-31-2021

trict	Fund	Account	Description	Year	Period Revenue
				District Total:	\$2,196.01
				Totals by Year: 2021	(\$0.24)
				2020	\$2,030.67
				2019	\$72.03
				2018	\$49.70
				2017	\$37.18
				2016	\$4.44
				2015	\$0.63
				2014	\$0.39
				2013	\$0.17
				2012	\$0.21
				2011	\$0.23
				2010	\$0.32
				2009	\$0.13
				2008	\$0.04
				2006	\$0.02
				2005	\$0.04

2003

1997

\$0.02



Run: 6/3/2021 8:00:55 AM

LANE COUNTY

Fund Revenue Distribution For Period

District	Fund	Account	Description	Year	Period Revenue
LANE FI	RE AUTI	HORITY			
	60-6030	LANE COUNTY FIRE DISTRICT #1			
		60-6030-27101	Revenue	2016	\$71.68
				2015	\$10.15
				2014	\$5.96
				2013	\$2.45
				2012	\$2.85
				2011	\$3.20
				2010	\$4.23
				2009	\$1.66
				2008	\$0.42
				2006	\$0.27
				2005	\$0.43
				2003	\$0.14
				1997	\$0.52
		60-6030-27102	Interest Revenue	2016	\$24.10
				2015	\$3.74
				2014	\$2.59
				2013	\$1.26
				2012	\$1.66
				2011	\$2.07
				2010	\$3.05
				2009	\$1.27
				2008	\$0.36
				2006	\$0.28
				2005	\$0.45
				2003	\$0.17
				Fund Total:	\$144.96
	60-6040				
		60-6040-27101	Revenue	2020	\$79,708.89
				2019	\$2,597.98
				2018	\$1,702.51
				2017	\$1,169.59
				2016	\$53.09
				2015	\$7.44
				2014	\$4.06
				2013	\$1.70
				2012	\$1.96
				2011	\$2.16
				2010	\$2.93
				2009	\$1.17
				2008	\$0.29
				2006	\$0.19
				2005	\$0.31
				2003	\$0.10
				1997	\$0.40
		60-6040-27102	Interest Revenue	2020	\$196.21
				2019	\$233.29
				2018	\$272.80
				2017	\$271.72
				2016	\$17.85
				2015	\$2.77
				2014	\$1.77



Run: 6/3/2021 8:00:55 AM

LANE COUNTY

Fund Revenue Distribution For Period

District Fund	Account	Description	Year	Period Revenue
	60-6040-27102	Interest Revenue	2013	\$0.87
			2012	\$1.14
			2011	\$1.39
			2010	\$2.13
			2009	\$0.91
			2008	\$0.24
			2006	\$0.20
			2005	\$0.33
		5.4.4	2003	\$0.12
	60-6040-27103	Refund Interest Revenue	2021	(\$9.50)
			Fund Total:	\$86,249.01
			District Total:	\$86,393.97
			Totals by Year: 2021	(\$9.50)
			2020	\$79,905.10
			2019	\$2,831.27
			2018	\$1,975.31
			2017	\$1,441.31
			2016	\$166.72
			2015	\$24.10
			2014	\$14.38
			2013	\$6.28
			2012	\$7.61
			2011	\$8.82
			2010	\$12.34
			2009	\$5.01
			2008	\$1.31
			2006	\$0.94
			2005	\$1.52
			2003	\$0.53
			1997	\$0.92



Fund Revenue Distribution For Period

District Fund	Account	Description	Year	Period Revenue
LORANE RURA	L FIRE PROTECTION DISTRICT			
60-604	12 LORANE RFPD			
	60-6042-27101	Revenue	2020	\$1,813.87
			2019	\$59.11
			2018	\$39.38
			2017	\$26.98
			2016	\$3.30
			2015	\$0.46
			2014	\$0.28
			2013	\$0.11
			2012	\$0.13
			2011	\$0.16
			2010	\$0.20
			2009	\$0.09
			2008	\$0.03
			2006	\$0.02
			2005	\$0.03
			2003	\$0.01
			1997	\$0.04
	60-6042-27102	Interest Revenue	2020	\$4.45
			2019	\$5.31
			2018	\$6.32
			2017	\$6.25
			2016	\$1.11
			2015	\$0.16
			2014	\$0.12
			2013	\$0.06
			2012	\$0.08
			2011	\$0.11
			2010	\$0.16
			2009	\$0.06
			2008	\$0.03
			2006	\$0.02
			2005	\$0.04
			2003	\$0.01
	60-6042-27103	Refund Interest Revenue	2021	(\$0.21)
			Fund Total:	\$1,968.28



Fund Revenue Distribution For Period

From 05-01-2021 To 05-31-2021

District Fund Description Year **Period Revenue** Account **District Total:** \$1,968.28 Totals by Year: 2021 (\$0.21)2020 \$1,818.32 2019 \$64.42 2018 \$45.70 2017 \$33.23 2016 \$4.41 2015 \$0.62 2014 \$0.40 2013 \$0.17 2012 \$0.21 2011 \$0.27 2010 \$0.36 2009 \$0.15 2008 \$0.06 2006 \$0.04

2005

2003

1997

\$0.07

\$0.02



Fund Revenue Distribution For Period

District F	Fund	Account	Description	Year	Period Revenue
LOWELL I	RURAL	FIRE PROTECTION DISTRICT			
6	60-6044	LOWELL RFPD			
		60-6044-27101	Revenue	2020	\$8,377.63
				2019	\$271.70
				2018	\$176.01
				2017	\$120.60
				2016	\$12.93
				2015	\$1.82
				2014	\$1.08
				2013	\$0.45
				2012	\$0.54
				2011	\$0.60
				2010	\$0.85
				2009	\$0.35
				2008	\$0.09
				2006	\$0.06
				2005	\$0.10
				2003	\$0.03
				1997	\$0.09
		60-6044-27102	Interest Revenue	2020	\$20.60
				2019	\$24.41
				2018	\$28.20
				2017	\$28.02
				2016	\$4.35
				2015	\$0.66
				2014	\$0.46
				2013	\$0.22
				2012	\$0.29
				2011	\$0.38
				2010	\$0.61
				2009	\$0.26
				2008	\$0.07
				2006	\$0.06
				2005	\$0.10
				2003	\$0.04
		60-6044-27103	Refund Interest Revenue	2021	(\$1.00)
				Fund Total:	\$9,072.66



Fund Revenue Distribution For Period

From 05-01-2021 To 05-31-2021

District Fund Description Year **Period Revenue** Account **District Total:** \$9,072.66 Totals by Year: 2021 (\$1.00)2020 \$8,398.23 2019 \$296.11 2018 \$204.21 2017 \$148.62 2016 \$17.28 2015 \$2.48 2014 \$1.54 2013 \$0.67 2012 \$0.83 2011 \$0.98 2010 \$1.46 2009 \$0.61 2008 \$0.16 2006 \$0.12

2005

2003

1997

\$0.20

\$0.07



Fund Revenue Distribution For Period

District	Fund	Account	Description	Year	Period Revenue
MAPLET	ON FIRE	DEPARTMENT			
	60-6060	MAPLETON FIRE DISTRICT			
	60-6060-27101	60-6060-27101	Revenue	2020	\$1,519.66
				2019	\$50.00
				2018	\$33.35
				2017	\$33.87
				2016	\$3.74
				2015	\$0.51
				2014	\$0.29
				2013	\$0.12
				2012	\$0.15
				2011	\$0.16
				2010	\$0.23
				2009	\$0.09
				2008	\$0.02
				2006	\$0.01
				2005	\$0.02
				2003	\$0.01
				1997	\$0.02
		60-6060-27102	Interest Revenue	2020	\$3.74
				2019	\$4.48
				2018	\$5.35
				2017	\$7.88
				2016	\$1.25
				2015	\$0.20
				2014	\$0.13
				2013	\$0.06
				2012	\$0.09
				2011	\$0.11
				2010	\$0.16
				2009	\$0.06
				2008	\$0.02
				2006	\$0.01
				2005	\$0.02
				2003	\$0.01
		60-6060-27103	Refund Interest Revenue	2021	(\$0.18)
				Fund Total:	\$1,665.64



Fund Revenue Distribution For Period

From 05-01-2021 To 05-31-2021

District Fund Description Year **Period Revenue** Account **District Total:** \$1,665.64 Totals by Year: 2021 (\$0.18)2020 \$1,523.40 2019 \$54.48 2018 \$38.70 2017 \$41.75 2016 \$4.99 2015 \$0.71 2014 \$0.42 2013 \$0.18 2012 \$0.24 2011 \$0.27 2010 \$0.39 2009 \$0.15 2008 \$0.04 2006 \$0.02

2005

2003

1997

\$0.04

\$0.02



Run: 6/3/2021 8:00:55 AM

LANE COUNTY

Fund Revenue Distribution For Period

District Fund	Account	Description	Year	Period Revenue
MCKENZIE RUF	RAL FIRE PROTECTION DISTRICT			
60-607	2 MCKENZIE RFPD			
	60-6072-27101	Revenue	2020	\$27,048.74
			2019	\$817.18
			2018	\$536.40
			2017	\$367.34
			2016	\$39.87
			2015	\$5.66
			2014	\$3.34
			2013	\$1.39
			2012	\$1.63
			2011	\$1.81
			2010	\$2.37
			2009	\$1.03
			2008	\$0.26
			2006	\$0.17
			2005	\$0.28
			2003	\$0.09
			1997	\$0.25
	60-6072-27102	Interest Revenue	2020	\$66.57
			2019	\$73.40
			2018	\$85.97
			2017	\$85.31
			2016	\$13.41
			2015	\$2.11
			2014	\$1.44
			2013	\$0.70
			2012	\$0.95
			2011	\$1.17
			2010	\$1.70
			2009	\$0.80
			2008	\$0.22
			2006	\$0.18
			2005	\$0.30
			2003	\$0.11
	60-6072-27103	Refund Interest Revenue	2021	(\$3.23)
62-607	2 MCKENZIE RFPD - BOND		Fund Total:	\$29,158.92
02-007	62-6072-27101	Revenue	1997	\$0.01
			Fund Total:	\$0.01



Fund Revenue Distribution For Period

From 05-01-2021 To 05-31-2021

istrict	Fund	Account	Description	Year	ar	Period Revenue
				District Tota	tal:	\$29,158.93
				Totals by Year: 2021	21	(\$3.23)
				2020	20	\$27,115.31
				2019	19	\$890.58
				2018	18	\$622.37
				2017	17	\$452.65
				2016	16	\$53.28
				2015	15	\$7.77
				2014	14	\$4.78
				2013	13	\$2.09
				2012	12	\$2.58
				2011	11	\$2.98
				2010		\$4.07
				2009		\$1.83
				2008		\$0.48
				2006		\$0.35

2005

2003

1997

\$0.58

\$0.20



Fund Revenue Distribution For Period

District	Fund	Account	Description	Year	Period Revenue
MOHAW	VK VALL	EY RURAL FIRE PROTECTION DIST			
	60-604	5 MOHAWK VALLEY RFPD			
		60-6045-27101	Revenue	2020	\$13,586.17
				2019	\$442.71
				2018	\$287.45
				2017	\$161.80
				2016	\$17.37
				2015	\$2.45
				2014	\$1.44
				2013	\$0.59
				2012	\$0.69
				2011	\$0.76
				2010	\$1.01
				2009	\$0.39
				2008	\$0.12
				2006	\$0.09
				2005	\$0.14
				2003	\$0.05
				1997	\$0.13
		60-6045-27102	Interest Revenue	2020	\$33.47
				2019	\$39.74
				2018	\$46.05
				2017	\$37.56
				2016	\$5.84
				2015	\$0.88
				2014	\$0.61
				2013	\$0.29
				2012	\$0.39
				2011	\$0.48
				2010	\$0.72
				2009	\$0.30
				2008	\$0.10
				2006	\$0.09
				2005	\$0.15
				2003	\$0.06
		60-6045-27103	Refund Interest Revenue	2021	(\$1.62)
				Fund Total:	\$14,668.47



Fund Revenue Distribution For Period

From 05-01-2021 To 05-31-2021

District Fund Description Year **Period Revenue** Account **District Total:** \$14,668.47 Totals by Year: 2021 (\$1.62)2020 \$13,619.64 2019 \$482.45 2018 \$333.50 2017 \$199.36 2016 \$23.21 2015 \$3.33 2014 \$2.05 2013 \$0.88 2012 \$1.08 2011 \$1.24 2010 \$1.73 2009 \$0.69 2008 \$0.22 2006 \$0.18

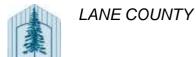
2005

2003

1997

\$0.29

\$0.11



Fund Revenue Distribution For Period

District	Fund	Account	Description	Year	Period Revenue
MONRO		L FIRE PROTECTION DISTRICT 5J			
	60-6046	6 MONROE RFPD			
		60-6046-27101	Revenue	2020	\$489.42
				2019	\$16.67
				2018	\$11.39
				2017	\$7.85
				2016	\$0.86
				2015	\$0.12
				2014	\$0.07
				2013	\$0.03
				2012	\$0.03
				2011	\$0.03
				2010	\$0.05
				2009 2005	\$0.01 \$0.01
				1997	\$0.01
		60-6046-27102	Interest Revenue	2020	\$1.19
		00-0040-27102	interest Nevenue	2019	\$1.49
				2018	\$1.82
				2017	\$1.82
				2016	\$0.30
				2015	\$0.05
				2014	\$0.03
				2013	\$0.01
				2012	\$0.02
				2011	\$0.02
				2010	\$0.03
				2009	\$0.01
				2005	\$0.01
		60-6046-27103	Refund Interest Revenue	2021	(\$0.06)
				Fund Total	\$533.29
				District Total	\$533.29
				Totals by Year: 2021	(\$0.06)
				2020	\$490.61
				2019	\$18.16
				2018	\$13.21
				2017	\$9.67
				2016	\$1.16
				2015	\$0.17
				2014	\$0.10
				2013	\$0.04
				2012	\$0.04
				2012	\$0.05
				2010	\$0.08
				2009	\$0.02
				2005	\$0.02
				1997	\$0.01



Run: 6/3/2021 8:00:55 AM

LANE COUNTY

Fund Revenue Distribution For Period

District Fund	Account	Description	Year	Period Revenue
OREGON DEPT.	OF FORESTRY			
55-0000	OREGON DEPT. OF FORESTRY			
	55-0000-27101	Revenue	2020	\$4,796.03
			2019	\$152.61
			2018	\$104.51
			2017	\$56.92
			2016	\$6.24
			2015	\$0.87
			2014	\$0.54
			2013	\$0.24
			2012	\$0.28
			2011	\$0.31
			2010	\$0.39
			2009	\$0.17
			2008	\$0.04
			2006	\$0.04
			2005	\$0.03 \$0.04
			2003	\$0.02
	FF 0000 07400	Internal Develope	1997	\$0.41
	55-0000-27102	Interest Revenue	2020	\$11.78
			2019	\$13.71
			2018	\$16.76
			2017	\$13.21
			2016	\$2.09
			2015	\$0.31
			2014	\$0.24
			2013	\$0.13
			2012	\$0.17
			2011	\$0.20
			2010	\$0.28
			2009	\$0.13
			2008	\$0.04
			2006	\$0.03
			2005	\$0.05
			2003	\$0.02
	55-0000-27103	Refund Interest Revenue	2021	(\$0.57)
			Fund Total:	\$5,178.23
55-0001	OREGON DEPT. OF FORESTRY 55-0001-27101	Revenue	2020	\$5,580.59
	33 3301 Z1 101	Novolido	2019	\$186.96
			2018	\$126.42
			2017	\$58.83
				\$6.55
			2016 2015	\$0.95
			2014	\$0.56
			2013	\$0.24
			2012	\$0.29
			2011	\$0.33
			2010	\$0.45
			2009	\$0.18
			2008	\$0.08
			2006	\$0.03
			2005	\$0.04



Fund Revenue Distribution For Period

District	Fund	Account	Description	Year	Period Revenue
		55-0001-27101	Revenue	2003	\$0.02
		55-0001-27102	Interest Revenue	2020	\$13.73
				2019	\$16.77
				2018	\$20.26
				2017	\$13.64
				2016	\$2.20
				2015	\$0.35
				2014	\$0.25
				2013	\$0.12
				2012	\$0.17
				2011	\$0.21
				2010	\$0.31
				2009	\$0.14
				2008	\$0.05
				2006	\$0.03
				2005	\$0.05
				2003	\$0.02
		55-0001-27103	Refund Interest Revenue	2021	(\$0.67)
				Fund Total:	\$6,030.15
	55-0002	OREGON DEPT. OF FORESTRY 55-0002-27101	Revenue	2020	\$7,870.79
		55-0002-27101	Revenue	2019	\$259.89
				2018	\$259.69 \$152.71
				2017	\$132.71 \$117.81
				2016	\$12.60
				2015	\$1.79
				2013	\$1.79
				2013	\$0.47
				2013	\$0.53
				2012	\$0.58
				2010	\$0.74
				2009	\$0.74
				2009	\$0.09
				2006	\$0.05
				2005	\$0.09
				2003	\$0.03
		55-0002-27102	Interest Revenue	2020	\$0.03 \$19.35
		33-0002-27 102	interest ivevenue	2019	\$23.32
				2018	\$24.47
				2017	\$27.38
				2016	\$4.23
				2015	\$0.65
				2014	\$0.46
				2013	\$0.23
				2012	\$0.29
				2012	\$0.36
				2010	\$0.54
				2009	\$0.24
				2008	\$0.24
				2006	\$0.07 \$0.05
				2005	\$0.09
				2003	\$0.09
		55-0002-27103	Refund Interest Revenue	2021	(\$0.94)
				-	(+- 3-1)



Fund Revenue Distribution For Period

District	Fund	Account	Description	Year	Period Revenue
				Fund Total:	\$8,520.41
	55-0003	OREGON DEPT. OF FORESTRY			
		55-0003-27101	Revenue	2020	\$10,157.89
				2019	\$338.43
				2018	\$202.54
				2017	\$144.89
				2016	\$16.20
				2015	\$2.25
				2014	\$1.34
				2013	\$0.57
				2012	\$0.68
				2011	\$0.76
				2010	\$1.02
				2009	\$0.41
				2008	\$0.16
				2006	\$0.06
				2005	\$0.10
				2003	\$0.03
		55-0003-27102	Interest Revenue	2020	\$25.00
				2019	\$30.37
				2018	\$32.44
				2017	\$33.66
				2016	\$5.44
				2015	\$0.81
				2014	\$0.56
				2013	\$0.28
				2012	\$0.39
				2011	\$0.48
				2010	\$0.75
				2009	\$0.31
				2008	\$0.11
				2006	\$0.06
				2005	\$0.10
				2003	\$0.04
		55-0003-27103	Refund Interest Revenue	2021	(\$1.21)
				Fund Total:	\$10,996.92



Fund Revenue Distribution For Period

From 05-01-2021 To 05-31-2021

District	Fund	Account	Description	Year	Period Revenue
				District Total:	\$30,725.71
				Totals by Year: 2021	(\$3.39)
				2020	\$28,475.16
				2019	\$1,022.06
				2018	\$680.11
				2017	\$466.34
				2016	\$55.55
				2015	\$7.98
				2014	\$5.04
				2013	\$2.28
				2012	\$2.80
				2011	\$3.23
				2010	\$4.48
				2009	\$1.90
				2008	\$0.64
				2006	\$0.34

2005

2003

1997

\$0.56

\$0.22



Fund Revenue Distribution For Period

District Fund	Account	Description	Year	Period Revenue
PLEASANT HILL	RURAL FIRE PROTECTION DIST			
60-604	8 PLEASANT HILL RFPD			
	60-6048-27101	Revenue	2020	\$6,863.41
			2019	\$220.75
			2018	\$144.24
			2017	\$101.04
			2016	\$10.84
			2015	\$1.53
			2014	\$0.88
			2013	\$0.36
			2012	\$0.42
			2011	\$0.46
			2010	\$0.61
			2009	\$0.23
			2008	\$0.06
			2006	\$0.04
			2005	\$0.06
			2003	\$0.02
			1997	\$0.09
	60-6048-27102	Interest Revenue	2020	\$16.86
			2019	\$19.83
			2018	\$23.12
			2017	\$23.49
			2016	\$3.64
			2015	\$0.56
			2014	\$0.38
			2013	\$0.19
			2012	\$0.25
			2011	\$0.30
			2010	\$0.45
			2009	\$0.19
			2008	\$0.05
			2006	\$0.04
			2005	\$0.07
			2003	\$0.03
	60-6048-27103	Refund Interest Revenue	2021	(\$0.82)
			Fund Total:	\$7,433.67



Fund Revenue Distribution For Period

From 05-01-2021 To 05-31-2021

District Fund Description Year **Period Revenue** Account **District Total:** \$7,433.67 Totals by Year: 2021 (\$0.82)2020 \$6,880.27 2019 \$240.58 2018 \$167.36 2017 \$124.53 2016 \$14.48 2015 \$2.09 2014 \$1.26 2013 \$0.55 2012 \$0.67 2011 \$0.76 2010 \$1.06 2009 \$0.42 2008 \$0.11 2006 \$0.08

2005

2003

1997

\$0.13

\$0.05



Fund Revenue Distribution For Period

District Fund	Account	Description	Year	Period Revenue
SANTA CLARA I	RURAL FIRE PROTECTION DIST			
60-605	2 SANTA CLARA RFPD			
	60-6052-27101	Revenue	2020	\$17,976.67
			2019	\$586.94
			2018	\$385.35
			2017	\$264.83
			2016	\$28.81
			2015	\$4.09
			2014	\$1.69
			2013	\$1.10
			2012	\$1.28
			2011	\$1.43
			2010	\$1.91
			2009	\$0.74
			2008	\$0.12
			2006	\$0.08
			2005	\$0.14
			2003	\$0.05
			1997	\$0.20
	60-6052-27102	Interest Revenue	2020	\$44.27
			2019	\$52.71
			2018	\$61.74
			2017	\$61.53
			2016	\$9.70
			2015	\$1.48
			2014	\$0.72
			2013	\$0.57
			2012	\$0.76
			2011	\$0.93
			2010	\$1.39
			2009	\$0.57
			2008	\$0.10
			2006	\$0.08
			2005	\$0.15
			2003	\$0.06
	60-6052-27103	Refund Interest Revenue	2021	(\$2.15)
			Fund Total:	\$19,490.04



Fund Revenue Distribution For Period

From 05-01-2021 To 05-31-2021

District Fund Description Year **Period Revenue** Account **District Total:** \$19,490.04 Totals by Year: 2021 (\$2.15)2020 \$18,020.94 2019 \$639.65 2018 \$447.09 2017 \$326.36 2016 \$38.51 2015 \$5.57 2014 \$2.41 2013 \$1.67 2012 \$2.04 2011 \$2.36 2010 \$3.30 2009 \$1.31 2008 \$0.22 \$0.16 2006

2005

2003

1997

\$0.29

\$0.11



Fund Revenue Distribution For Period

District Fund	Account	Description	Year	Period Revenue
SIUSLAW VALL	EY FIRE & RESCUE			
60-605	6 SIUSLAW VALLEY FIRE & RESCUE			
	60-6056-27101	Revenue	2020	\$45,672.50
			2019	\$1,484.76
			2018	\$714.75
			2017	\$485.66
			2016	\$52.79
			2015	\$7.51
			2014	\$4.43
			2013	\$1.53
			2012	\$1.72
			2011	\$1.90
			2010	\$2.01
			2009	\$0.78
			2008	\$0.21
			2006	\$0.13
			2005	\$0.21
			2003	\$0.07
			1997	\$0.28
	60-6056-27102	Interest Revenue	2020	\$112.38
			2019	\$133.33
			2018	\$114.50
			2017	\$112.81
			2016	\$17.77
			2015	\$2.78
			2014	\$1.94
			2013	\$0.78
			2012	\$0.99
			2011	\$1.22
			2010	\$1.45
			2009	\$0.61
			2008	\$0.18
			2006	\$0.14
			2005	\$0.22
			2003	\$0.08
	60-6056-27103	Refund Interest Revenue	2021	(\$5.45)
			Fund Total:	\$48,926.97



Fund Revenue Distribution For Period

From 05-01-2021 To 05-31-2021

District Fund Description Year **Period Revenue** Account **District Total:** \$48,926.97 Totals by Year: 2021 (\$5.45) \$45,784.88 2020 2019 \$1,618.09 2018 \$829.25 \$598.47 2017 \$70.56 2016 2015 \$10.29 2014 \$6.37 2013 \$2.31 2012 \$2.71 2011 \$3.12 2010 \$3.46 2009 \$1.39 2008 \$0.39 2006 \$0.27

2005

2003

1997

\$0.43

\$0.15



Fund Revenue Distribution For Period

District	Fund	Account	Description	Year	Period Revenue
SOUTH	LANE C	OUNTY FIRE & RESCUE			
	60-606	5 SOUTH LANE COUNTY	FIRE & RESCUE		
		60-6065-27101	Revenue	2020	\$61,624.19
				2019	\$1,994.45
				2018	\$1,317.82
				2017	\$905.35
				2016	\$97.71
				2015	\$11.44
				2014	\$6.61
				2013	\$2.73
				2012	\$2.29
				2011	\$2.52
				2010	\$3.34
				2009	\$1.30
				2008	\$0.32
				2006	\$0.22
				2005	\$0.34
				2003	\$0.11
		60-6065-27102	Interest Revenue	2020	\$151.67
				2019	\$179.07
				2018	\$211.14
				2017	\$210.35
				2016	\$32.85
				2015	\$4.22
				2014	\$2.86
				2013	\$1.40
				2012	\$1.31
				2011	\$1.64
				2010	\$2.41
				2009	\$1.02
				2008	\$0.28
				2006	\$0.22
				2005	\$0.36
				2003	\$0.13
		60-6065-27103	Refund Interest Revenue	2021	(\$7.35)
				Fund Total:	\$66,764.32



Fund Revenue Distribution For Period

From 05-01-2021 To 05-31-2021

District	Fund	Account	Description	Yea	r Period Re	venue
				District Tota	nl: \$66,	764.32
				Totals by Year: 202	1	(\$7.35)
				2020	\$61,	775.86
				2019	\$2,	173.52
				2018	3 \$1,	528.96
				2017	7 \$1,	115.70
				2016	5 \$	130.56
				2015	5	\$15.66
				2014	1	\$9.47
				2013	3	\$4.13
				2012	2	\$3.60
				201	1	\$4.16
				2010)	\$5.75
				2009	9	\$2.32
				2008	3	\$0.60
				2006		\$0.44

2005

2003

\$0.70



Fund Revenue Distribution For Period

District	Fund	Account	Description	Year	Period Revenue
SOUTHER	RN LAN	E COUNTY FIRE PROT	ECTION DIS		
	60-6064	SOUTHERN LANE (COUNTY FIRE PROTECTION DISTRICT		
		60-6064-27101	Revenue	1997	\$0.16
				Fund Total:	\$0.16
				District Total:	\$0.16
				Totals by Year: 1997	\$0.16



Fund Revenue Distribution For Period

District	Fund	Account	Description	Year	Period Revenue
SWISSH	OME DE	ADWOOD RURAL FIRE PROTECTION	ı		
	60-6068	SWISSHOME DEADWOOD RFPD			
		60-6068-27101	Revenue	2020	\$1,300.93
				2019	\$42.47
				2018	\$21.68
				2017	\$15.03
				2016	\$1.62
				2015	\$0.23
				2014	\$0.13
				2013	\$0.06
				2012	\$0.07
				2011	\$0.08
				2010	\$0.10
				2009	\$0.05
				2008	\$0.01
				2006	\$0.01
				2005	\$0.01
				1997	\$0.02
		60-6068-27102	Interest Revenue	2020	\$3.21
				2019	\$3.80
				2018	\$3.47
				2017	\$3.51
				2016	\$0.54
				2015	\$0.08
				2014	\$0.05
				2013	\$0.03
				2012	\$0.04
				2011	\$0.04
				2010	\$0.08
				2009	\$0.04
				2008	\$0.01
				2006	\$0.01
				2005	\$0.01
		60-6068-27103	Refund Interest Revenue	2021	(\$0.15)
				Fund Total:	\$1,397.27



Run: 6/3/2021 8:00:55 AM

LANE COUNTY

Fund Revenue Distribution For Period

From 05-01-2021 To 05-31-2021

District Fu	nd Account	Description		Year	Period Revenue
			District	Total:	\$1,397.27
		T	Totals by Year:	2021	(\$0.15)
				2020	\$1,304.14
				2019	\$46.27
				2018	\$25.15
				2017	\$18.54
				2016	\$2.16
				2015	\$0.31
				2014	\$0.18
				2013	\$0.09
				2012	\$0.11
				2011	\$0.12
				2010	\$0.18
				2009	\$0.09
				2008	\$0.02
				2006	\$0.02

2005

1997

\$0.02



Fund Revenue Distribution For Period

District Fund	Account	Description	Year	Period Revenue
UPPER MCKEN	ZIE RURAL FIRE PROTECTION DIS			
60-607	5 UPPER MCKENZIE RFPD			
	60-6075-27101	Revenue	2020	\$4,182.03
			2019	\$132.31
			2018	\$86.33
			2017	\$60.64
			2016	\$6.61
			2015	\$0.93
			2014	\$0.54
			2013	\$0.22
			2012	\$0.18
			2011	\$0.21
			2010	\$0.24
			2009	\$0.09
			2008	\$0.02
			2006	\$0.01
			2005	\$0.02
			2003	\$0.01
			1997	\$0.03
	60-6075-27102	Interest Revenue	2020	\$10.30
			2019	\$11.90
			2018	\$13.83
			2017	\$14.10
			2016	\$2.22
			2015	\$0.35
			2014	\$0.24
			2013	\$0.12
			2012	\$0.11
			2011	\$0.13
			2010	\$0.17
			2009	\$0.06
			2008	\$0.02
			2006	\$0.01
			2005	\$0.03
			2003	\$0.01
	60-6075-27103	Refund Interest Revenue	2021	(\$0.50)
			Fund Total:	\$4,523.52



Fund Revenue Distribution For Period

From 05-01-2021 To 05-31-2021

Totals by Year: 2021 (\$0.50) 2020 \$4,192.33 2019 \$144.21 2018 \$100.16 2017 \$74.74 2016 \$8.83 2015 \$1.28 2014 \$0.78 2013 \$0.34 2012 \$0.29 2011 \$0.34 2010 \$0.41 2009 \$0.15	District	Fund	Account	Description	Ye	ear	Period Revenue
2020 \$4,192.33 2019 \$144.21 2018 \$100.16 2017 \$74.74 2016 \$8.83 2015 \$1.28 2014 \$0.78 2013 \$0.34 2012 \$0.29 2011 \$0.34 2010 \$0.41 2009 \$0.15 2008 \$0.04					District To	otal:	\$4,523.52
2019 \$144.21 2018 \$100.16 2017 \$74.74 2016 \$8.83 2015 \$1.28 2014 \$0.78 2013 \$0.34 2012 \$0.29 2011 \$0.34 2010 \$0.41 2009 \$0.15 2008 \$0.04					Totals by Year: 20)21	(\$0.50)
2018 \$100.16 2017 \$74.74 2016 \$8.83 2015 \$1.28 2014 \$0.78 2013 \$0.34 2012 \$0.29 2011 \$0.41 2009 \$0.15 2008 \$0.04					20	020	\$4,192.33
2017 \$74.74 2016 \$8.83 2015 \$1.28 2014 \$0.78 2013 \$0.34 2012 \$0.29 2011 \$0.34 2010 \$0.41 2009 \$0.15 2008 \$0.04					20	019	\$144.21
2016 \$8.83 2015 \$1.28 2014 \$0.78 2013 \$0.34 2012 \$0.29 2011 \$0.34 2010 \$0.41 2009 \$0.15 2008 \$0.04					20	018	\$100.16
2015 \$1.28 2014 \$0.78 2013 \$0.34 2012 \$0.29 2011 \$0.34 2010 \$0.41 2009 \$0.15 2008 \$0.04					20)17	\$74.74
2014 \$0.78 2013 \$0.34 2012 \$0.29 2011 \$0.34 2010 \$0.41 2009 \$0.15 2008 \$0.04					20	016	\$8.83
2013 \$0.34 2012 \$0.29 2011 \$0.34 2010 \$0.41 2009 \$0.15 2008 \$0.04					20	015	\$1.28
2012 \$0.29 2011 \$0.34 2010 \$0.41 2009 \$0.15 2008 \$0.04					20	014	\$0.78
2011 \$0.34 2010 \$0.41 2009 \$0.15 2008 \$0.04					20	013	\$0.34
2010 \$0.41 2009 \$0.15 2008 \$0.04					20)12	\$0.29
2009 \$0.15 2008 \$0.04					20	011	\$0.34
2008 \$0.04					20	010	\$0.41
2008 \$0.04					20	009	\$0.15
					20	800	\$0.04
					20	006	

2005

2003

1997

\$0.05

\$0.02



Fund Revenue Distribution For Period

District	Fund	Account	Description	Year	Period Revenue
WILLAKI	ENZIE R	URAL FIRE PROTECTION DIST			
	60-6080	WILLAKENZIE RFPD			
		60-6080-27101	Revenue	2020	\$9,815.00
				2019	\$320.10
				2018	\$209.78
				2017	\$143.94
				2016	\$15.61
				2015	\$2.24
				2014	\$1.34
				2013	\$0.59
				2012	\$0.69
				2011	\$0.76
				2010	\$1.01
				2009	\$0.40
				2008	\$0.10
				2006	\$0.07
				2005	\$0.11
				2003	\$0.04
				1997	\$0.16
		60-6080-27102	Interest Revenue	2020	\$24.18
				2019	\$28.74
				2018	\$33.62
				2017	\$33.44
				2016	\$5.25
				2015	\$0.80
				2014	\$0.56
				2013	\$0.29
				2012	\$0.39
				2011	\$0.48
				2010	\$0.73
				2009	\$0.31
				2008	\$0.09
				2006	\$0.07
				2005	\$0.12
				2003	\$0.05
		60-6080-27103	Refund Interest Revenue	2021	(\$1.17)
				Fund Total:	\$10,639.89



Fund Revenue Distribution For Period

From 05-01-2021 To 05-31-2021

District Fund Description Year **Period Revenue** Account **District Total:** \$10,639.89 Totals by Year: 2021 (\$1.17)2020 \$9,839.18 2019 \$348.84 2018 \$243.40 2017 \$177.38 2016 \$20.86 2015 \$3.04 2014 \$1.90 2013 \$0.88 2012 \$1.08 2011 \$1.24 2010 \$1.74 2009 \$0.71 2008 \$0.19 \$0.14 2006

2005

2003

1997

\$0.23

\$0.09



Fund Revenue Distribution For Period

District Fund	Account	Description	Year	Period Revenue
ZUMWALT RUR	AL FIRE PROTECTION DISTRICT			
60-6084	4 ZUMWALT RFPD			
	60-6084-27101	Revenue	2020	\$5,361.84
			2019	\$175.44
			2018	\$117.81
			2017	\$80.27
			2016	\$8.96
			2015	\$1.20
			2014	\$0.68
			2013	\$0.28
			2012	\$0.32
			2011	\$0.37
			2010	\$0.48
			2009	\$0.18
			2008	\$0.05
			2006	\$0.03
			2005	\$0.05
			2003	\$0.02
			1997	\$0.07
	60-6084-27102	Interest Revenue	2020	\$13.17
			2019	\$15.75
			2018	\$18.89
			2017	\$18.63
			2016	\$3.01
			2015	\$0.43
			2014	\$0.30
			2013	\$0.14
			2012	\$0.19
			2011	\$0.24
			2010	\$0.34
			2009	\$0.15
			2008	\$0.04
			2006	\$0.04
			2005	\$0.06
			2003	\$0.02
	60-6084-27103	Refund Interest Revenue	2021	(\$0.64)
			Fund Total:	\$5,818.81



Fund Revenue Distribution For Period

From 05-01-2021 To 05-31-2021

District Fund Description Year **Period Revenue** Account **District Total:** \$5,818.81 Totals by Year: 2021 (\$0.64)2020 \$5,375.01 2019 \$191.19 2018 \$136.70 2017 \$98.90 2016 \$11.97 2015 \$1.63 2014 \$0.98 2013 \$0.42 2012 \$0.51 2011 \$0.61 2010 \$0.82 2009 \$0.33 2008 \$0.09 2006 \$0.07

2005

2003

1997

\$0.11

\$0.04



Fund Revenue Distribution For Period

District Fund	I Account	Description	Year	Period Revenue
FERN RIDGE	LIBRARY DISTRICT			
69-6	925 FERN RIDGE LIBRARY DIS	STRICT		
	69-6925-27101	Revenue	2020	\$11,818.70
			2019	\$382.06
			2018	\$248.74
			2017	\$171.00
			2016	\$15.78
			2015	\$2.20
			2014	\$1.28
			2013	\$0.52
			2012	\$0.61
			2011	\$0.70
			2010	\$0.93
			2009	\$0.37
			2008	\$0.10
			2006	\$0.06
			2005	\$0.10
			2003	\$0.02
			1997	\$0.07
	69-6925-27102	Interest Revenue	2020	\$29.05
			2019	\$34.31
			2018	\$39.84
			2017	\$39.71
			2016	\$5.33
			2015	\$0.80
			2014	\$0.54
			2013	\$0.25
			2012	\$0.35
			2011	\$0.44
			2010	\$0.67
			2009	\$0.29
			2008	\$0.08
			2006	\$0.06
			2005	\$0.10
			2003	\$0.02
	69-6925-27103	Refund Interest Revenue	2021	(\$1.41)
			Fund Total:	\$12,793.67



Fund Revenue Distribution For Period

From 05-01-2021 To 05-31-2021

District Fund Description Year **Period Revenue** Account **District Total:** \$12,793.67 Totals by Year: 2021 (\$1.41) \$11,847.75 2020 2019 \$416.37 2018 \$288.58 2017 \$210.71 2016 \$21.11 2015 \$3.00 2014 \$1.82 2013 \$0.77 2012 \$0.96 2011 \$1.14 2010 \$1.60 2009 \$0.66 2008 \$0.18 2006 \$0.12

2005

2003

1997

\$0.20

\$0.04



Fund Revenue Distribution For Period

District	Fund	Account	Description		Year	Period Revenue
LANE LI	BRARY [DISTRICT				
	69-6950	LANE LIBRARY DISTRICT				
		69-6950-27101	Revenue		2020	\$7,303.97
					2019	\$238.08
					2018	\$154.96
					2017	\$104.60
					2016	\$11.29
					2015	\$1.57
					2014	\$0.92
					2013	\$0.37
					2012	\$0.48
					2011	\$0.48
					2010	\$0.66 \$0.35
					2009	\$0.25 \$0.06
					2008 2006	\$0.06 \$0.04
					2005	\$0.04 \$0.06
		69-6950-27102	Interest Revenue		2020	\$17.95
		09-0930-27 102	interest Nevende		2019	\$21.39
					2018	\$24.81
					2017	\$24.30
					2016	\$3.81
					2015	\$0.58
					2014	\$0.39
					2013	\$0.19
					2012	\$0.26
					2011	\$0.32
					2010	\$0.47
					2009	\$0.19
					2008	\$0.06
					2006	\$0.04
					2005	\$0.07
		69-6950-27103	Refund Interest Revenue		2021	(\$0.87)
				Fund	l Total:	\$7,911.75
				Distric	t Total:	\$7,911.75
				Totals by Year:	2021	(\$0.87)
					2020	\$7,321.92
					2019	\$259.47
					2018	\$179.77
					2017	\$128.90
					2016	\$15.10
					2015	\$2.15
					2014	\$1.31
					2013	\$0.56
					2012	\$0.74
					2011	\$0.80
					2010	\$1.13
					2009	\$0.44
					2008	\$0.12
					2006	\$0.08
					2005	\$0.13
					_000	ψ0.10



Fund Revenue Distribution For Period

District	Fund	Account	Description	Year	Period Revenue
SIUSLA	W PUBL	IC LIBRARY DISTRICT			
	69-697	5 SIUSLAW PUBLIC LIBRARY DISTR	СТ		
		69-6975-27101	Revenue	2020	\$16,916.57
				2019	\$550.76
				2018	\$357.86
				2017	\$245.19
				2016	\$26.58
				2015	\$3.79
				2014	\$2.24
				2013	\$0.93
				2012	\$1.10
				2011	\$1.23
				2010	\$1.64
				2009	\$0.64
				2008	\$0.18
				2006	\$0.12
				2005	\$0.19
				2003	\$0.07
				1997	\$0.26
		69-6975-27102	Interest Revenue	2020	\$41.62
				2019	\$49.44
				2018	\$57.34
				2017	\$56.95
				2016	\$8.93
				2015	\$1.37
				2014	\$0.95
				2013	\$0.49
				2012	\$0.65
				2011	\$0.80
				2010	\$1.20
				2009	\$0.50
				2008	\$0.16
				2006	\$0.13
				2005	\$0.21
				2003	\$0.08
		69-6975-27103	Refund Interest Revenue	2021	(\$2.01)
				Fund Total:	\$18,328.16



Fund Revenue Distribution For Period

From 05-01-2021 To 05-31-2021

District Fund Description Year **Period Revenue** Account **District Total:** \$18,328.16 Totals by Year: 2021 (\$2.01) 2020 \$16,958.19 2019 \$600.20 2018 \$415.20 2017 \$302.14 2016 \$35.51 2015 \$5.16 2014 \$3.19 2013 \$1.42 2012 \$1.75 2011 \$2.03 2010 \$2.84 2009 \$1.14 2008 \$0.34 2006 \$0.25

2005

2003

1997

\$0.40

\$0.15



Fund Revenue Distribution For Period

District Fund	Account	Description	Year	Period Revenue
RIVER ROAD PA	ARK & RECREATION DISTR	RICT		
70-701	0 RIVER ROAD PARK & I	RECREATION DISTRICT		
	70-7010-27101	Revenue	2020	\$32,755.13
			2019	\$1,067.66
			2018	\$704.18
			2017	\$480.68
			2016	\$52.43
			2015	\$7.46
			2014	\$4.79
			2013	\$2.05
			2012	\$2.39
			2011	\$2.62
			2010	\$3.49
			2009	\$1.35
			2008	\$0.31
			2006	\$0.22
			2005	\$0.35
			2003	\$0.12
			1997	\$0.55
	70-7010-27102	Interest Revenue	2020	\$80.61
			2019	\$95.85
			2018	\$112.80
			2017	\$111.66
			2016	\$17.63
			2015	\$2.77
			2014	\$2.09
			2013	\$1.03
			2012	\$1.39
			2011	\$1.70
			2010	\$2.50
			2009	\$1.05
			2008	\$0.27
			2006	\$0.22
			2005	\$0.38
			2003	\$0.15
	70-7010-27103	Refund Interest Revenue	2021	(\$3.91)
			Fund Total:	\$35,513.97



Fund Revenue Distribution For Period

From 05-01-2021 To 05-31-2021

District Fund Description Year **Period Revenue** Account **District Total:** \$35,513.97 Totals by Year: 2021 (\$3.91)2020 \$32,835.74 2019 \$1,163.51 2018 \$816.98 2017 \$592.34 \$70.06 2016 2015 \$10.23 2014 \$6.88 2013 \$3.08 2012 \$3.78 2011 \$4.32 2010 \$5.99 2009 \$2.40 2008 \$0.58 2006 \$0.44

2005

2003

1997

\$0.73

\$0.27



Fund Revenue Distribution For Period

District	Fund	Account	Description	Year	Period Revenue
WILLAN	IALANE I	PARK & RECREATI	ON DISTRICT		
	70-7020	WILLAMALANE	PARK & RECREATION DISTRICT		
		70-7020-27101	Revenue	2020	\$189,165.04
				2019	\$6,297.04
				2018	\$4,162.84
				2017	\$2,867.58
				2016	\$314.40
				2015	\$44.52
				2014	\$27.41
				2013	\$11.55
				2012	\$11.28
				2011	\$12.35
				2010	\$16.30
				2009	\$6.47
				2008	\$1.70
				2006	\$1.17
				2005	\$1.96
				2003	\$0.68
				1997	\$2.33
		70-7020-27102	Interest Revenue	2020	\$465.57
				2019	\$565.46
				2018	\$666.97
				2017	\$666.21
				2016	\$105.70
				2015	\$16.44
				2014	\$11.90
				2013	\$5.88
				2012	\$6.51
				2011	\$8.00
				2010	\$11.68
				2009	\$4.97
				2008	\$1.46
				2006	\$1.17
				2005	\$2.08
				2003	\$0.80
		70-7020-27103	Refund Interest Revenue	2021	(\$22.55)
				Fund Total:	\$205,462.87



Fund Revenue Distribution For Period

From 05-01-2021 To 05-31-2021

District Fund Description Year **Period Revenue** Account **District Total:** \$205,462.87 Totals by Year: 2021 (\$22.55) 2020 \$189,630.61 2019 \$6,862.50 2018 \$4,829.81 2017 \$3,533.79 \$420.10 2016 2015 \$60.96 2014 \$39.31 2013 \$17.43 2012 \$17.79

2011

2010

2009

2008

2006

2005

2003

1997

\$20.35

\$27.98

\$11.44

\$3.16

\$2.34

\$4.04

\$1.48

\$2.33



Fund Revenue Distribution For Period

District	Fund	Account	Description		Year	Period Revenue
ALSEA S	SCHOOL	DISTRICT 7J				
		4 ALSEA SCHOOL DISTRICT 7J				
		45-4114-27101	Revenue		2020	\$165.60
					2019	\$5.38
					2018	\$3.53
					2017	\$2.44
					2016	\$0.26
					2015	\$0.04
					2014	\$0.02
					2013	\$0.01
					2012	\$0.01
					2011	\$0.01
					2010	\$0.01
		45-4114-27102	Interest Revenue		2020	\$0.64
					2019	\$0.75
					2018	\$0.85
					2017	\$0.86
					2016	\$0.12
					2015	\$0.02
					2014	\$0.02
					2013	\$0.01
					2012	\$0.01
					2011	\$0.01
					2010	\$0.01
			5.4.4		2009	\$0.01
		45-4114-27103	Refund Interest Revenue		2021	(\$0.02)
				Fund	d Total:	\$180.60
				Distric	t Total:	\$180.60
				Totals by Year:	2021	(\$0.02)
					2020	\$166.24
					2019	\$6.13
					2018	\$4.38
					2017	\$3.30
					2016	\$0.38
					2015	\$0.06
					2014	\$0.04
					2013	\$0.02
					2012	\$0.02
					2012	\$0.02
						\$0.02
						\$0.02 \$0.01
					2010 2009	\$



Fund Revenue Distribution For Period

District	Fund	Account	Description	Year	Period Revenue
BETHEL	SCHOO	L DISTRICT 52			
	45-4052	BETHEL SCHOOL DISTRICT 52			
		45-4052-27101	Revenue	2020	\$276,769.85
				2019	\$9,017.82
				2018	\$5,870.38
				2017	\$3,951.69
				2016	\$417.02
				2015	\$79.26
				2014	\$46.29
				2013	\$18.90
				2012	\$22.58
				2011	\$24.82
				2010	\$33.41
				2009	\$14.97
				2008	\$3.81
				2006	\$2.45
				2005	\$3.88
				2003	\$1.34
				1997	\$5.10
		45-4052-27102	Interest Revenue	2020	\$1,073.28
				2019	\$1,261.15
				2018	\$1,465.82
				2017	\$1,429.04
				2016	\$203.35
				2015	\$46.01
				2014	\$31.63
				2013	\$15.19
				2012	\$20.61
				2011	\$25.28
				2010	\$37.74
				2009	\$18.18
				2008	\$5.04
				2006	\$3.87
				2005	\$6.47
				2003	\$2.50
		45-4052-27103	Refund Interest Revenue	2021	(\$32.99)
				Fund Total:	\$301,895.74
	47-4521		D		
		47-4521-27101	Revenue	2020	\$101,458.93
				2019	\$2,816.95
				2018	\$1,816.79
				2017	\$1,262.65
				2016	\$134.73
		47-4521-27102	Interest Revenue	2020	\$393.45
				2019	\$393.95
				2018	\$453.63
				2017	\$456.62
				2016	\$65.71
		47-4521-27103	Refund Interest Revenue	2021	(\$12.10)
				Fund Total:	\$109,241.31



Fund Revenue Distribution For Period

From 05-01-2021 To 05-31-2021

District Fund Description Year **Period Revenue** Account **District Total:** \$411,137.05 Totals by Year: 2021 (\$45.09)2020 \$379,695.51 2019 \$13,489.87 2018 \$9,606.62 2017 \$7,100.00 \$820.81 2016 2015 \$125.27 2014 \$77.92 2013 \$34.09 2012 \$43.19 2011 \$50.10 2010 \$71.15 2009 \$33.15 2008 \$8.85 2006 \$6.32

2005

2003

1997

\$10.35

\$3.84

\$5.10



Fund Revenue Distribution For Period

District	Fund	Account	Description	Year	Period Revenue
BLACHL	Y SCHO	OL DISTRICT 90			
	45-409	BLACHLY SCHOOL DISTRICT			
		45-4090-27101	Revenue	2020	\$5,207.52
				2019	\$170.22
				2018	\$109.19
				2017	\$75.00
				2016	\$8.13
				2015	\$1.16
				2014	\$0.66
				2013	\$0.26
				2012	\$0.32
				2011	\$0.35
				2010	\$0.49
				2009	\$0.20
				2008	\$0.05
				2006	\$0.03
				2005	\$0.05
				2003	\$0.02
				1997	\$0.06
		45-4090-27102	Interest Revenue	2020	\$20.20
				2019	\$23.80
				2018	\$27.25
				2017	\$27.11
				2016	\$3.97
				2015	\$0.66
				2014	\$0.46
				2013	\$0.21
				2012	\$0.29
				2011	\$0.36
				2010	\$0.57
				2009	\$0.24
				2008	\$0.07
				2006	\$0.05
				2005	\$0.09
				2003	\$0.03
		45-4090-27103	Refund Interest Revenue	2021	(\$0.62)
				Fund Total:	\$5,678.45



Fund Revenue Distribution For Period

From 05-01-2021 To 05-31-2021

District Fund Description Year **Period Revenue** Account **District Total:** \$5,678.45 Totals by Year: 2021 (\$0.62)2020 \$5,227.72 2019 \$194.02 2018 \$136.44 2017 \$102.11 2016 \$12.10 2015 \$1.82 2014 \$1.12 2013 \$0.47 2012 \$0.61 2011 \$0.71 2010 \$1.06 2009 \$0.44 2008 \$0.12 2006 \$0.08

2005

2003

1997

\$0.14

\$0.05



Fund Revenue Distribution For Period

District Fund	I Account	Description	Year	Period Revenue
CRESWELL S	CHOOL DISTRICT 40			
45-40	040 CRESWELL SCHOOL DIS	TRICT 40		
	45-4040-27101	Revenue	2020	\$80,808.66
			2019	\$2,726.63
			2018	\$1,837.99
			2017	\$1,256.12
			2016	\$151.16
			2015	\$21.48
			2014	\$12.89
			2013	\$5.32
			2012	\$6.30
			2011	\$6.99
			2010	\$9.28
			2009	\$3.60
			2008	\$0.94
			2006	\$0.49
			2005	\$0.78
			2003	\$0.30
			1997	\$0.62
	45-4040-27102	Interest Revenue	2020	\$313.36
			2019	\$381.33
			2018	\$458.93
			2017	\$454.25
			2016	\$73.72
			2015	\$12.48
			2014	\$8.79
			2013	\$4.25
			2012	\$5.74
			2011	\$7.12
			2010	\$10.50
			2009	\$4.36
			2008	\$1.24
			2006	\$0.78
			2005	\$1.30
			2003	\$0.54
	45-4040-27103	Refund Interest Revenue	2021	(\$9.64)
			Fund Total:	\$88,578.60



Fund Revenue Distribution For Period

From 05-01-2021 To 05-31-2021

rict Fun	d Account	Description	Year	Period Revenue
			District Total:	\$88,578.60
			Totals by Year: 2021	(\$9.64)
			2020	\$81,122.02
			2019	\$3,107.96
			2018	\$2,296.92
			2017	\$1,710.37
			2016	\$224.88
			2015	\$33.96
			2014	\$21.68
			2013	\$9.57
			2012	\$12.04
			2011	\$14.11
			2010	\$19.78
			2009	\$7.96
			2008	\$2.18
			2006	\$1.27

\$2.08

\$0.84

\$0.62

2005 2003

1997



Fund Revenue Distribution For Period

District	Fund	Account	Description	Year	Period Revenue
CROW-	APPLEG	ATE-LORANE SCHOOL DI	STRICT 66		
	45-406	6 CROW-APPLEGATE-L	ORANE SCHOOL DISTRICT 66		
		45-4066-27101	Revenue	2020	\$29,968.17
				2019	\$952.73
				2018	\$619.15
				2017	\$407.22
				2016	\$37.58
				2015	\$5.18
				2014	\$3.00
				2013	\$1.23
				2012	\$1.44
				2011	\$1.75
				2010	\$2.39
				2009	\$0.97
				2008	\$0.26
				2006	\$0.17
				2005	\$0.26
				2003	\$0.08
				1997	\$0.36
		45-4066-27102	Interest Revenue	2020	\$116.23
				2019	\$133.26
				2018	\$154.62
				2017	\$147.23
				2016	\$18.33
				2015	\$3.01
				2014	\$2.04
				2013	\$0.97
				2012	\$1.29
				2011	\$1.78
				2010	\$2.70
				2009	\$1.18
				2008	\$0.34
				2006	\$0.27
				2005	\$0.42
				2003	\$0.16
		45-4066-27103	Refund Interest Revenue	2021	(\$3.57)
				Fund Total:	\$32,582.20



Fund Revenue Distribution For Period

From 05-01-2021 To 05-31-2021

District Fund Description Year **Period Revenue** Account **District Total:** \$32,582.20 Totals by Year: 2021 (\$3.57)\$30,084.40 2020 2019 \$1,085.99 2018 \$773.77 2017 \$554.45 \$55.91 2016 2015 \$8.19 2014 \$5.04 2013 \$2.20 2012 \$2.73 2011 \$3.53 2010 \$5.09 2009 \$2.15 2008 \$0.60 2006 \$0.44

2005

2003

1997

\$0.68

\$0.24



Fund Revenue Distribution For Period

District	Fund	Account	Description	Year	Period Revenue
EUGENI	E SCHOO	OL DISTRICT 4J			
	45-400	4 EUGENE SCHOOL DISTRICT 4J			
		45-4004-27101	Revenue	2020	\$2,121,263.31
				2019	\$68,557.82
				2018	\$41,099.36
				2017	\$27,494.92
				2016	\$2,923.30
				2015	\$412.47
				2014	\$239.00
				2013	\$96.26
				2012	\$105.76
				2011	\$122.94
				2010	\$168.54
				2009	\$71.37
				2008	\$17.62
				2006	\$12.15
				2005	\$18.67
				2003	\$5.67
				1997	\$19.30
		45-4004-27102	Interest Revenue	2020	\$8,225.95
				2019	\$9,587.80
				2018	\$10,262.50
				2017	\$9,942.81
				2016	\$1,425.60
				2015	\$239.42
				2014	\$163.41
				2013	\$77.28
				2012	\$96.43
				2011	\$125.24
				2010	\$190.39
				2009	\$86.65
				2008	\$23.72
				2006	\$19.20
				2005	\$31.17
				2003	\$10.56
		45-4004-27103	Refund Interest Revenue	2021	(\$252.83)
				Fund Total:	\$2,302,883.76



Fund Revenue Distribution For Period

From 05-01-2021 To 05-31-2021

District Fund Description **Period Revenue** Account Year **District Total:** \$2,302,883.76 Totals by Year: 2021 (\$252.83) 2020 \$2,129,489.26 2019 \$78,145.62 2018 \$51,361.86 2017 \$37,437.73 2016 \$4,348.90 2015 \$651.89 2014 \$402.41 2013 \$173.54 2012 \$202.19 2011 \$248.18 2010 \$358.93 \$158.02 2009 2008 \$41.34 2006 \$31.35

2005

2003

1997

\$49.84

\$16.23

\$19.30



Fund Revenue Distribution For Period

From 05-01-2021 To 05-31-2021

District	Fund	Account	Description	Year	Period Revenue
FERN R	IDGE SC	HOOL DISTRICT 28J			
	45-402	FERN RIDGE SCHOOL DISTRICT 28	J		
		45-4028-27101	Revenue	2020	\$108,199.63
				2019	\$3,592.39
				2018	\$2,328.07
				2017	\$1,586.75
				2016	\$169.89
				2015	\$24.16
				2014	\$14.04
				2013	\$5.85
				2012	\$6.80
				2011	\$7.64
				2010	\$10.07
				2009	\$3.89
				2008	\$0.98
				2006	\$0.66
				2005	\$1.05
				2003	\$0.36
				1997	\$0.86
		45-4028-27102	Interest Revenue	2020	\$419.59
				2019	\$502.38
				2018	\$581.32
				2017	\$573.79
				2016	\$82.84
				2015	\$14.02
				2014	\$9.61
				2013	\$4.70
				2012	\$6.20
				2011	\$7.78
				2010	\$11.39
				2009	\$4.72
				2008	\$1.31
				2006	\$1.05
				2005	\$1.76
				2003	\$0.67
		45-4028-27103	Refund Interest Revenue	2021	(\$12.89)
				Fund Total:	\$118,163.33

Page 1



Fund Revenue Distribution For Period

From 05-01-2021 To 05-31-2021

District Fund Description Year **Period Revenue** Account **District Total:** \$118,163.33 Totals by Year: 2021 (\$12.89)2020 \$108,619.22 2019 \$4,094.77 2018 \$2,909.39 2017 \$2,160.54 \$252.73 2016 2015 \$38.18 2014 \$23.65 2013 \$10.55 2012 \$13.00 2011 \$15.42 2010 \$21.46 2009 \$8.61 2008 \$2.29 2006 \$1.71

2005

2003

1997

\$2.81

\$1.03



Fund Revenue Distribution For Period

District	Fund	Account	Description	Year	Period Revenue
HARRIS		CHOOL DISTRICT 7			
	45-4055				
		45-4055-27101	Revenue	1997	\$0.01
				Fund Total:	\$0.01
	45-4155	HARRISBURG SCHOOL DISTRICT			
		45-4155-27101	Revenue	2020	\$3,078.44
				2019	\$100.10
				2018	\$84.25
				2017	\$55.58
				2016	\$6.04
				2015	\$0.87
				2014	\$0.50
				2013	\$0.20
				2012	\$0.25
				2011	\$0.28
				2010	\$0.37
				2009	\$0.14
				2008	\$0.03
				2006	\$0.03
				2005	\$0.04
				2003	\$0.01
				1997	\$0.04
		45-4155-27102	Interest Revenue	2020	\$11.93
				2019	\$13.99
				2018	\$21.02
				2017	\$20.09
				2016	\$2.94
				2015	\$0.50
				2014	\$0.34
				2013	\$0.16
				2012	\$0.22
				2011	\$0.29
				2010	\$0.43
				2009	\$0.17
				2008	\$0.05
				2006	\$0.04
				2005	\$0.07
				2003	\$0.03
		45-4155-27103	Refund Interest Revenue	2021	(\$0.36)
		10 1100 27 100	residing interest revenue		
	47-4111	HARRISBURG SCHOOL DISTRICT		Fund Total:	\$3,399.08
		47-4111-27101	Revenue	2020	\$1,057.25
				2019	\$37.26
		47-4111-27102	Interest Revenue	2020	\$4.06
		21102	interest revenue	2019	\$5.19
		47-4111-27103	Refund Interest Revenue	2019	(\$0.12)
				Fund Total:	\$1,103.64



Fund Revenue Distribution For Period

From 05-01-2021 To 05-31-2021

District Fund Description Year **Period Revenue** Account \$4,502.73 **District Total:** Totals by Year: 2021 (\$0.48)2020 \$4,151.68 2019 \$156.54 2018 \$105.27 2017 \$75.67 2016 \$8.98 2015 \$1.37 2014 \$0.84 2013 \$0.36 2012 \$0.47 2011 \$0.57 2010 \$0.80 2009 \$0.31 2008 \$0.08 2006 \$0.07

2005

2003

1997

\$0.11

\$0.04



Fund Revenue Distribution For Period

District	Fund	Account	Description	Year	Period Revenue
JUNCTI	ON CITY	SCHOOL DISTRICT 69			
	45-406	9 JUNCTION CITY SCHO	OOL DISTRICT 69		
		45-4069-27101	Revenue	2020	\$120,194.30
				2019	\$3,929.97
				2018	\$2,543.07
				2017	\$1,727.72
				2016	\$186.02
				2015	\$19.46
				2014	\$11.39
				2013	\$4.55
				2012	\$5.33
				2011	\$5.91
				2010	\$7.92
				2009	\$3.15
				2008	\$0.79
				2006	\$0.51
				2005	\$0.82
				2003	\$0.37
				1997	\$1.38
		45-4069-27102	Interest Revenue	2020	\$466.06
				2019	\$549.62
				2018	\$635.00
				2017	\$624.78
				2016	\$90.70
				2015	\$11.27
				2014	\$7.77
				2013	\$3.64
				2012	\$4.86
				2011	\$6.03
				2010	\$8.96
				2009	\$3.81
				2008	\$1.05
				2006	\$0.82
				2005	\$1.36
				2003	\$0.69
		45-4069-27103	Refund Interest Revenue	2021	(\$14.32)
				Fund Total:	\$131,044.76



Fund Revenue Distribution For Period

From 05-01-2021 To 05-31-2021

District Fund Description Year **Period Revenue** Account **District Total:** \$131,044.76 Totals by Year: 2021 (\$14.32)2020 \$120,660.36 2019 \$4,479.59 2018 \$3,178.07 2017 \$2,352.50 \$276.72 2016 2015 \$30.73 2014 \$19.16 2013 \$8.19 2012 \$10.19 2011 \$11.94 2010 \$16.88 2009 \$6.96 2008 \$1.84 2006 \$1.33

2005

2003

1997

\$2.18

\$1.06

\$1.38



Fund Revenue Distribution For Period

From 05-01-2021 To 05-31-2021

District	Fund	Account	Description	Year	Period Revenue
LANE C	OMMUN	ITY COLLEGE			
	48-4180	D LANE COMMUNITY COLLEGE			
		48-4180-27101	Revenue	2020	\$543,243.38
				2019	\$15,378.81
				2018	\$10,084.97
				2017	\$6,875.29
				2016	\$735.46
				2015	\$101.76
				2014	\$62.54
				2013	\$25.78
				2012	\$30.36
				2011	\$34.21
				2010	\$44.66
				2009	\$17.71
				2008	\$4.46
				2006	\$2.93
				2005	\$4.83
				2003	\$1.62
				1997	\$5.77
		48-4180-27102	Interest Revenue	2020	\$2,106.60
				2019	\$2,150.73
				2018	\$2,518.22
				2017	\$2,486.24
				2016	\$358.66
				2015	\$59.07
				2014	\$42.77
				2013	\$20.68
				2012	\$27.68
				2011	\$34.87
				2010	\$50.44
				2009	\$21.51
				2008	\$5.92
				2006	\$4.64
				2005	\$8.07
				2003	\$3.02
		48-4180-27103	Refund Interest Revenue	2021	(\$64.75)

\$586,488.91

Fund Total:



Fund Revenue Distribution For Period

From 05-01-2021 To 05-31-2021

District Fund Description **Period Revenue** Account Year **District Total:** \$586,488.91 Totals by Year: 2021 (\$64.75) 2020 \$545,349.98 2019 \$17,529.54 2018 \$12,603.19 2017 \$9,361.53 \$1,094.12 2016 2015 \$160.83 2014 \$105.31 2013 \$46.46 2012 \$58.04 2011 \$69.08 2010 \$95.10 2009 \$39.22 2008 \$10.38 2006 \$7.57

2005

2003

1997

\$12.90

\$4.64

\$5.77



Fund Revenue Distribution For Period

District	Fund	Account	Description	Year	Period Revenue
LANE E	DUCATIO	ON SERVICE DISTRICT			
	05-000	0 LANE EDUCATION SERVICE DISTR	ICT		
		05-0000-27101	Revenue	2020	\$124,816.39
				2019	\$4,053.66
				2018	\$2,645.31
				2017	\$1,799.99
				2016	\$193.40
				2015	\$27.46
				2014	\$16.04
				2013	\$6.56
				2012	\$7.76
				2011	\$8.63
				2010	\$11.52
				2009	\$4.60
				2008	\$1.13
				2006	\$0.77
				2005	\$1.21
				2003	\$0.41
				1997	\$1.49
		05-0000-27102	Interest Revenue	2020	\$484.03
				2019	\$566.92
				2018	\$660.55
				2017	\$650.92
				2016	\$94.31
				2015	\$15.97
				2014	\$10.98
				2013	\$5.26
				2012	\$7.07
				2011	\$8.78
				2010	\$13.01
				2009	\$5.59
				2008	\$1.54
				2006	\$1.21
				2005	\$2.03
				2003	\$0.76
		05-0000-27103	Refund Interest Revenue	2021	(\$14.88)
				Fund Total:	\$136,110.38



Fund Revenue Distribution For Period

From 05-01-2021 To 05-31-2021

District Fund Description Year **Period Revenue** Account **District Total:** \$136,110.38 Totals by Year: 2021 (\$14.88)2020 \$125,300.42 2019 \$4,620.58 2018 \$3,305.86 2017 \$2,450.91 \$287.71 2016 2015 \$43.43 2014 \$27.02 2013 \$11.82 2012 \$14.83 2011 \$17.41 2010 \$24.53 2009 \$10.19 2008 \$2.67 2006 \$1.98

2005

2003

1997

\$3.24

\$1.17

\$1.49



Fund Revenue Distribution For Period

District Fund	Account	Description	Year	Period Revenue
LINCOLN COU	NTY SCHOOL DISTRICT 143			
45-41	43 LINCOLN COUNTY SCH	HOOL DISTRICT		
	45-4143-27101	Revenue	2020	\$4,233.48
			2019	\$133.19
			2018	\$89.72
			2017	\$61.19
			2016	\$6.61
			2015	\$0.95
			2014	\$0.54
			2013	\$0.22
			2012	\$0.26
			2011	\$0.32
			2010	\$0.43
			2009	\$0.17
			2008	\$0.04
			2006	\$0.03
			2005	\$0.04
			2003	\$0.01
			1997	\$0.05
	45-4143-27102	Interest Revenue	2020	\$16.41
			2019	\$18.62
			2018	\$22.39
			2017	\$22.16
			2016	\$3.22
			2015	\$0.55
			2014	\$0.37
			2013	\$0.18
			2012	\$0.24
			2011	\$0.33
			2010	\$0.49
			2009	\$0.20
			2008	\$0.06
			2006	\$0.04
			2005	\$0.07
			2003	\$0.02
	45-4143-27103	Refund Interest Revenue	2021	(\$0.51)
			Fund Total:	\$4,612.09



Fund Revenue Distribution For Period

From 05-01-2021 To 05-31-2021

District Fund Description Year **Period Revenue** Account **District Total:** \$4,612.09 Totals by Year: 2021 (\$0.51) 2020 \$4,249.89 2019 \$151.81 2018 \$112.11 2017 \$83.35 2016 \$9.83 2015 \$1.50 2014 \$0.91 2013 \$0.40 2012 \$0.50 2011 \$0.65 2010 \$0.92 2009 \$0.37 2008 \$0.10 2006 \$0.07

2005

2003

1997

\$0.11

\$0.03



Fund Revenue Distribution For Period

District	Fund	Account	Description		Year	Period Revenue
LINN-BE	NTON-LI	NCOLN ESD				_
	45-4170	LINN-BENTON-LINCOLN ESD				
		45-4170-27101	Revenue		2020	\$504.30
					2019	\$16.27
					2018	\$10.73
					2017	\$7.37
					2016	\$0.81
					2015	\$0.11
					2014	\$0.07
					2013	\$0.03
					2012	\$0.03
					2011	\$0.03
					2010	\$0.05
					2009	\$0.01
		45 4470 07400			1997	\$0.01
		45-4170-27102	Interest Revenue		2020	\$1.93
					2019	\$2.28
					2018	\$2.67
					2017 2016	\$2.66 \$0.39
					2015	\$0.39 \$0.07
					2013	\$0.07
					2013	\$0.02
					2012	\$0.03
					2011	\$0.03
					2010	\$0.05
					2009	\$0.01
					2006	\$0.01
					2005	\$0.01
		45-4170-27103	Refund Interest Revenue		2021	(\$0.06)
				Fund	Total:	\$549.97
				District	Total:	\$549.97
				Totals by Year:	2021	(\$0.06)
				rotato by rour	2020	\$506.23
					2019	\$18.55
					2018	\$13.40
					2017	\$10.03
					2016	\$1.20
					2015	\$0.18
					2014	\$0.12
					2013	\$0.05
					2012	\$0.06
					2012	\$0.06
					2010	\$0.00
					2009	\$0.02
					2009	\$0.02
					2005	\$0.01
					1997	\$0.01



Fund Revenue Distribution For Period

District Fund	Account	Description	Year	Period Revenue
LOWELL SCH	OOL DISTRICT 71			
45-40	71 LOWELL SCHOOL DISTR	ICT 71		
	45-4071-27101	Revenue	2020	\$24,591.74
			2019	\$799.43
			2018	\$517.13
			2017	\$290.50
			2016	\$29.61
			2015	\$4.15
			2014	\$2.37
			2013	\$0.96
			2012	\$1.20
			2011	\$1.33
			2010	\$1.73
			2009	\$0.70
			2008	\$0.17
			2006	\$0.12
			2005	\$0.18
			2003	\$0.07
			1997	\$0.25
	45-4071-27102	Interest Revenue	2020	\$95.38
			2019	\$111.83
			2018	\$129.13
			2017	\$105.03
			2016	\$14.45
			2015	\$2.41
			2014	\$1.63
			2013	\$0.78
			2012	\$1.10
			2011	\$1.36
			2010	\$1.97
			2009	\$0.86
			2008	\$0.24
			2006	\$0.19
			2005	\$0.30
			2003	\$0.12
	45-4071-27103	Refund Interest Revenue	2021	(\$2.94)
			Fund Total:	\$26,705.48



Fund Revenue Distribution For Period

From 05-01-2021 To 05-31-2021

District Fund Description Year **Period Revenue** Account **District Total:** \$26,705.48 Totals by Year: 2021 (\$2.94) 2020 \$24,687.12 2019 \$911.26 2018 \$646.26 2017 \$395.53 2016 \$44.06 2015 \$6.56 2014 \$4.00 2013 \$1.74 2012 \$2.30 2011 \$2.69 2010 \$3.70 2009 \$1.56 2008 \$0.41 2006 \$0.31

2005

2003

1997

\$0.48

\$0.19



Fund Revenue Distribution For Period

District	Fund	Account	Description	Year	Period Revenue
MAPLE	TON SCH	HOOL DISTRICT 32			
	45-403	2 MAPLETON SCHOOL DISTRICT 32			
		45-4032-27101	Revenue	2020	\$14,477.87
				2019	\$477.69
				2018	\$309.33
				2017	\$212.32
				2016	\$22.80
				2015	\$2.54
				2014	\$1.45
				2013	\$0.62
				2012	\$0.75
				2011	\$0.82
				2010	\$1.13
				2009	\$0.45
				2008	\$0.12
				2006	\$0.08
				2005	\$0.13
				2003	\$0.04
				1997	\$0.16
		45-4032-27102	Interest Revenue	2020	\$56.16
				2019	\$66.80
				2018	\$77.23
				2017	\$76.77
				2016	\$11.11
				2015	\$1.44
				2014	\$1.00
				2013	\$0.50
				2012	\$0.68
				2011	\$0.83
				2010	\$1.30
				2009	\$0.55
				2008	\$0.16
				2006	\$0.12
				2005	\$0.21
				2003	\$0.08
		45-4032-27103	Refund Interest Revenue	2021	(\$1.72)
				Fund Total:	\$15,801.52



Fund Revenue Distribution For Period

From 05-01-2021 To 05-31-2021

District Fund Description Year **Period Revenue** Account **District Total:** \$15,801.52 Totals by Year: 2021 (\$1.72) 2020 \$14,534.03 2019 \$544.49 2018 \$386.56 2017 \$289.09 2016 \$33.91 2015 \$3.98 2014 \$2.45 2013 \$1.12 2012 \$1.43 2011 \$1.65 2010 \$2.43 2009 \$1.00 2008 \$0.28 2006 \$0.20

2005

2003

1997

\$0.34

\$0.12



Fund Revenue Distribution For Period

District	Fund	Account	Description	Year	Period Revenue
MARCO	LA SCHO	OOL DISTRICT 79J			
	45-4079	9 MARCOLA SCHOOL DISTR	RICT 79J		
		45-4079-27101	Revenue	2020	\$21,668.95
				2019	\$705.43
				2018	\$457.39
				2017	\$309.87
				2016	\$33.56
				2015	\$4.71
				2014	\$1.89
				2013	\$0.77
				2012	\$0.90
				2011	\$1.00
				2010	\$1.34
				2009	\$0.51
				2008	\$0.13
				2006	\$0.09
				2005	\$0.14
				2003	\$0.05
				1997	\$0.24
		45-4079-27102	Interest Revenue	2020	\$84.02
				2019	\$98.64
				2018	\$114.21
				2017	\$112.04
				2016	\$16.38
				2015	\$2.76
				2014	\$1.29
				2013	\$0.62
				2012	\$0.84
				2011	\$1.02
				2010	\$1.50
				2009	\$0.62
				2008	\$0.18
				2006	\$0.14
				2005	\$0.24
				2003	\$0.09
		45-4079-27103	Refund Interest Revenue	2021	(\$2.58)
				Fund Total:	\$23,618.98



Fund Revenue Distribution For Period

From 05-01-2021 To 05-31-2021

rict Fun	nd Account	Description	Year	Period Revenue
			District Total:	\$23,618.98
			Totals by Year: 2021	(\$2.58)
			2020	\$21,752.97
			2019	\$804.07
			2018	\$571.60
			2017	\$421.91
			2016	\$49.94
			2015	\$7.47
			2014	\$3.18
			2013	\$1.39
			2012	\$1.74
			2011	\$2.02
			2010	\$2.84
			2009	\$1.13
			2008	\$0.31
			2006	\$0.23

\$0.38

\$0.14

\$0.24

2005 2003

1997



Fund Revenue Distribution For Period

District Fund	Account	Description	Year	Period Revenue
MCKENZIE SCI	HOOL DISTRICT 68			
45-40	68 MCKENZIE SCHOOL DIS	TRICT 68		
	45-4068-27101	Revenue	2020	\$30,926.77
			2019	\$1,004.32
			2018	\$660.70
			2017	\$449.82
			2016	\$69.86
			2015	\$9.93
			2014	\$5.86
			2013	\$2.44
			2012	\$2.91
			2011	\$3.13
			2010	\$4.19
			2009	\$1.64
			2008	\$0.41
			2006	\$0.28
			2005	\$0.45
			2003	\$0.15
			1997	\$0.39
	45-4068-27102	Interest Revenue	2020	\$119.92
			2019	\$140.44
			2018	\$164.99
			2017	\$162.70
			2016	\$34.06
			2015	\$5.78
			2014	\$4.01
			2013	\$1.95
			2012	\$2.66
			2011	\$3.19
			2010	\$4.74
			2009	\$1.99
			2008	\$0.56
			2006	\$0.44
			2005	\$0.75
			2003	\$0.28
	45-4068-27103	Refund Interest Revenue	2021	(\$3.68)
			Fund Total:	\$33,788.03



Fund Revenue Distribution For Period

From 05-01-2021 To 05-31-2021

District Fund Description Year **Period Revenue** Account **District Total:** \$33,788.03 Totals by Year: 2021 (\$3.68)2020 \$31,046.69 2019 \$1,144.76 2018 \$825.69 2017 \$612.52 2016 \$103.92 2015 \$15.71 2014 \$9.87 2013 \$4.39 2012 \$5.57 2011 \$6.32 2010 \$8.93 2009 \$3.63 2008 \$0.97 2006 \$0.72

2005

2003

1997

\$1.20

\$0.43



Fund Revenue Distribution For Period

District F	Fund	Account	Description	Year	Period Revenue
MONROE	SCHO	OL DISTRICT 1J			
4	45-4102	MONROE SCHOOL DISTR	RICT 1J		
		45-4102-27101	Revenue	2020	\$1,298.22
				2019	\$43.02
				2018	\$34.70
				2017	\$15.17
				2016	\$1.67
				2015	\$0.23
				2014	\$0.14
				2013	\$0.06
				2012	\$0.07
				2011	\$0.08
				2010	\$0.10
				2009	\$0.05
				2008	\$0.01
				2006	\$0.01
				2005	\$0.01
				1997	\$0.02
		45-4102-27102	Interest Revenue	2020	\$5.03
				2019	\$6.01
				2018	\$8.69
				2017	\$5.51
				2016	\$0.80
				2015	\$0.13
				2014	\$0.10
				2013	\$0.05
				2012	\$0.06
				2011	\$0.08
				2010	\$0.11
				2009	\$0.05
				2008	\$0.01
				2006	\$0.01
				2005	\$0.02
				2003	\$0.01
		45-4102-27103	Refund Interest Revenue	2021	(\$0.15)
				Fund Total:	\$1,420.08



Fund Revenue Distribution For Period

From 05-01-2021 To 05-31-2021

istrict	Fund	Account	Description	Year	Period Revenue
				District Total:	\$1,420.08
				Totals by Year: 2021	(\$0.15)
				2020	\$1,303.25
				2019	\$49.03
				2018	\$43.39
				2017	\$20.68
				2016	\$2.47
				2015	\$0.36
				2014	\$0.24
				2013	\$0.11
				2012	\$0.13
				2011	\$0.16
				2010	\$0.21
				2009	\$0.10
				2008	\$0.02
				2006	\$0.02

2005

2003

1997

\$0.03

\$0.01



Fund Revenue Distribution For Period

District	Fund	Account	Description	Year	Period Revenue
OAKRID	GE SCH	OOL DISTRICT 76			
	45-4076	OAKRIDGE SCHOOL DISTRICT 76			
		45-4076-27101	Revenue	2020	\$27,150.84
				2019	\$885.24
				2018	\$561.00
				2017	\$388.69
				2016	\$42.45
				2015	\$5.95
				2014	\$3.40
				2013	\$1.44
				2012	\$1.73
				2011	\$1.78
				2010	\$2.34
				2009	\$1.10
				2008	\$0.29
				2006	\$0.18
				2005	\$0.28
				2003	\$0.10
				1997	\$0.30
		45-4076-27102	Interest Revenue	2020	\$105.28
				2019	\$123.82
				2018	\$140.08
				2017	\$140.56
				2016	\$20.71
				2015	\$3.45
				2014	\$2.32
				2013	\$1.14
				2012	\$1.58
				2011	\$1.81
				2010	\$2.64
				2009	\$1.34
				2008	\$0.38
				2006	\$0.28
				2005	\$0.46
				2003	\$0.18
		45-4076-27103	Refund Interest Revenue	2021	(\$3.24)
				Fund Total:	\$29,589.90



Fund Revenue Distribution For Period

From 05-01-2021 To 05-31-2021

District Fund Description Year **Period Revenue** Account **District Total:** \$29,589.90 Totals by Year: 2021 (\$3.24)\$27,256.12 2020 2019 \$1,009.06 2018 \$701.08 2017 \$529.25 2016 \$63.16 2015 \$9.40 2014 \$5.72 2013 \$2.58 2012 \$3.31 2011 \$3.59 2010 \$4.98 2009 \$2.44 2008 \$0.67 2006 \$0.46

2005

2003

1997

\$0.74

\$0.28



Fund Revenue Distribution For Period

District	Fund	Account	Description	Year	Period Revenue
PLEASA	NT HILL	SCHOOL DISTRIC	Г1		
	45-400°	1 PLEASANT HIL	L SCHOOL DISTRICT 1		
		45-4001-27101	Revenue	2020	\$73,268.65
				2019	\$2,300.98
				2018	\$1,579.16
				2017	\$1,057.21
				2016	\$113.03
				2015	\$15.83
				2014	\$8.96
				2013	\$3.66
				2012	\$4.29
				2011	\$4.78
				2010	\$6.68
				2009	\$2.78
				2008	\$0.68
				2006	\$0.48
				2005	\$0.78
				2003	\$0.24
				1997	\$1.01
		45-4001-27102	Interest Revenue	2020	\$284.14
				2019	\$321.78
				2018	\$394.33
				2017	\$382.31
				2016	\$55.12
				2015	\$9.19
				2014	\$6.11
				2013	\$2.93
				2012	\$3.89
				2011	\$4.87
				2010	\$7.54
				2009	\$3.37
				2008	\$0.91
				2006	\$0.77
				2005	\$1.31
				2003	\$0.45
		45-4001-27103	Refund Interest Revenue	2021	(\$8.73)
				Fund Total:	\$79,839.49



Fund Revenue Distribution For Period

From 05-01-2021 To 05-31-2021

District Fund Description Year **Period Revenue** Account **District Total:** \$79,839.49 Totals by Year: 2021 (\$8.73) 2020 \$73,552.79 2019 \$2,622.76 2018 \$1,973.49 2017 \$1,439.52 \$168.15 2016 2015 \$25.02 2014 \$15.07 2013 \$6.59 2012 \$8.18 2011 \$9.65 2010 \$14.22 2009 \$6.15 2008 \$1.59 2006 \$1.25

2005

2003

1997

\$2.09

\$0.69

\$1.01



Fund Revenue Distribution For Period

District Fund	Account	Description	Year	Period Revenue
SIUSLAW SCHO	OOL DISTRICT 97J			
45-409	7 SIUSLAW SCHOOL DISTRICT 97J			
	45-4097-27101	Revenue	2020	\$146,815.70
			2019	\$4,770.77
			2018	\$3,679.72
			2017	\$2,537.69
			2016	\$273.04
			2015	\$38.51
			2014	\$22.80
			2013	\$9.51
			2012	\$11.27
			2011	\$12.70
			2010	\$17.86
			2009	\$6.99
			2008	\$1.56
			2006	\$1.04
			2005	\$1.63
			2003	\$0.56
			1997	\$1.68
	45-4097-27102	Interest Revenue	2020	\$569.31
			2019	\$667.21
			2018	\$918.82
			2017	\$917.72
			2016	\$133.17
			2015	\$22.37
			2014	\$15.58
			2013	\$7.61
			2012	\$10.27
			2011	\$12.94
			2010	\$20.17
			2009	\$8.47
			2008	\$2.07
			2006	\$1.64
			2005	\$2.73
			2003	\$1.04
	45-4097-27103	Refund Interest Revenue	2021	(\$17.50)
			Fund Total:	\$161,496.65



Fund Revenue Distribution For Period

From 05-01-2021 To 05-31-2021

District Fund Description Year **Period Revenue** Account **District Total:** \$161,496.65 Totals by Year: 2021 (\$17.50)\$147,385.01 2020 2019 \$5,437.98 2018 \$4,598.54 2017 \$3,455.41 \$406.21 2016 2015 \$60.88 2014 \$38.38 2013 \$17.12 2012 \$21.54 2011 \$25.64 2010 \$38.03 2009 \$15.46 2008 \$3.63 2006 \$2.68

2005

2003

1997

\$4.36

\$1.60

\$1.68



Fund Revenue Distribution For Period

District	Fund	Account	Description	Year	Period Revenue
SOUTH	LANE SO	CHOOL DISTRICT 45J			
	45-404	5 SOUTH LANE SCHOOL I	DISTRICT 45J		
		45-4045-27101	Revenue	2020	\$170,043.17
				2019	\$5,212.73
				2018	\$3,595.13
				2017	\$2,472.65
				2016	\$277.95
				2015	\$35.28
				2014	\$20.67
				2013	\$8.86
				2012	\$10.10
				2011	\$11.51
				2010	\$15.68
				2009	\$6.18
				2008	\$1.53
				2006	\$1.04
				2005	\$1.66
				2003	\$0.54
				1997	\$1.52
		45-4045-27102	Interest Revenue	2020	\$659.41
				2019	\$728.97
				2018	\$897.72
				2017	\$894.16
				2016	\$135.55
				2015	\$20.48
				2014	\$14.11
				2013	\$7.11
				2012	\$9.22
				2011	\$11.74
				2010	\$17.71
				2009	\$7.51
				2008	\$2.06
				2006	\$1.64
				2005	\$2.77
				2003	\$1.01
		45-4045-27103	Refund Interest Revenue	2021	(\$20.26)
				Fund Total:	\$185,107.11



Fund Revenue Distribution For Period

From 05-01-2021 To 05-31-2021

District Fund Description Year **Period Revenue** Account **District Total:** \$185,107.11 Totals by Year: 2021 (\$20.26)2020 \$170,702.58 2019 \$5,941.70 2018 \$4,492.85 2017 \$3,366.81 2016 \$413.50 2015 \$55.76 2014 \$34.78 2013 \$15.97 2012 \$19.32 2011 \$23.25

2010

2009

2008

2006

2005

2003

1997

\$33.39

\$13.69

\$3.59

\$2.68

\$4.43

\$1.55

\$1.52



Fund Revenue Distribution For Period

District	Fund	Account	Description	Year	Period Revenue
SPRING	FIELD S	CHOOL DISTRICT 19			_
	45-401	9 SPRINGFIELD SCHOOL DISTRICT 19	9		
		45-4019-27101	Revenue	2020	\$570,347.81
				2019	\$18,560.82
				2018	\$12,067.32
				2017	\$8,334.29
				2016	\$901.10
				2015	\$126.07
				2014	\$73.33
				2013	\$29.34
				2012	\$35.11
				2011	\$39.29
				2010	\$51.54
				2009	\$20.28
				2008	\$5.09
				2006	\$3.40
				2005	\$5.39
				2003	\$1.81
				1997	\$7.50
		45-4019-27102	Interest Revenue	2020	\$2,211.70
				2019	\$2,595.73
				2018	\$3,013.21
				2017	\$3,013.86
				2016	\$439.44
				2015	\$73.19
				2014	\$50.16
				2013	\$23.55
				2012	\$32.01
				2011	\$40.05
				2010	\$58.24
				2009	\$24.62
				2008	\$6.84
				2006	\$5.38
				2005	\$9.00
				2003	\$3.38
		45-4019-27103	Refund Interest Revenue	2021	(\$67.98)
				Fund Total:	\$622,141.87



Fund Revenue Distribution For Period

From 05-01-2021 To 05-31-2021

District Fund Description **Period Revenue** Account Year **District Total:** \$622,141.87 Totals by Year: 2021 (\$67.98)2020 \$572,559.51 2019 \$21,156.55 2018 \$15,080.53 2017 \$11,348.15 \$1,340.54 2016 2015 \$199.26 2014 \$123.49 2013 \$52.89 2012 \$67.12 2011 \$79.34 2010 \$109.78 2009 \$44.90 2008 \$11.93 2006 \$8.78

2005

2003

1997

\$14.39

\$5.19

\$7.50



Fund Revenue Distribution For Period

District Fund	Account	Description	Year	Period Revenue				
LANE COUNTY N	LANE COUNTY METROPOLITAN WW SER DISTICT							
81-810 ⁻	I LC METROPOLITAN WW SERVICE D	DISTRICT						
	81-8101-27101	Revenue	1997	\$1.02				
			Fund Total:	\$1.02				
			District Total:	\$1.02				
			Totals by Year: 1997	\$1.02				



Fund Revenue Distribution For Period

District	Fund	Account	Description	Year	Period Revenue
PORT OF	SIUSL	AW			
	75-000	PORT OF SIUSLAW			
		75-0000-27101	Revenue	2020	\$5,494.30
				2019	\$179.03
				2018	\$116.40
				2017	\$79.86
				2016	\$8.69
				2015	\$1.23
				2014	\$0.72
				2013	\$0.30
				2012	\$0.36
				2011	\$0.40
				2010	\$0.54
				2009	\$0.20
				2008	\$0.05
				2006	\$0.03
				2005	\$0.05
				2003	\$0.02
				1997	\$0.06
		75-0000-27102	Interest Revenue	2020	\$13.50
				2019	\$16.09
				2018	\$18.64
				2017	\$18.50
				2016	\$2.92
				2015	\$0.45
				2014	\$0.31
				2013	\$0.15
				2012	\$0.20
				2011	\$0.26
				2010	\$0.38
				2009	\$0.16
				2008	\$0.04
				2006	\$0.04
				2005	\$0.06
				2003	\$0.02
		75-0000-27103	Refund Interest Revenue	2021	(\$0.66)
				Fund Total:	\$5,953.30



Fund Revenue Distribution For Period

From 05-01-2021 To 05-31-2021

istrict	Fund	Account	Description	Year	Period Revenue
				District Total:	\$5,953.30
				Totals by Year: 2021	(\$0.66)
				2020	\$5,507.80
				2019	\$195.12
				2018	\$135.04
				2017	\$98.36
				2016	\$11.61
				2015	\$1.68
				2014	\$1.03
				2013	\$0.45
				2012	\$0.56
				2011	\$0.66
				2010	\$0.92
				2009	\$0.36
				2008	\$0.09
				2006	\$0.07

2005

2003

1997

\$0.11

\$0.04



Fund Revenue Distribution For Period

District	Fund	Account	Description	Year	Period Revenue
WESTE	RN LANE	AMBULANCE DISTRICT			
	65-0000	WESTERN LANE AMBULANCE DIST	RICT		
		65-0000-27101	Revenue	2020	\$26,526.76
				2019	\$863.84
				2018	\$561.07
				2017	\$383.98
				2016	\$41.59
				2015	\$5.93
				2014	\$3.51
				2013	\$1.48
				2012	\$1.74
				2011	\$1.42
				2010	\$1.89
				2009	\$0.74
				2008	\$0.18
				2006	\$0.09
				2005	\$0.14
				2003	\$0.04
				1997	\$0.13
		65-0000-27102	Interest Revenue	2020	\$65.32
				2019	\$77.58
				2018	\$89.93
				2017	\$89.18
				2016	\$13.99
				2015	\$2.20
				2014	\$1.52
				2013	\$0.75
				2012	\$1.00
				2011	\$0.93
				2010	\$1.38
				2009	\$0.57
				2008	\$0.15
				2006	\$0.09
				2005	\$0.15
				2003	\$0.04
		65-0000-27103	Refund Interest Revenue	2021	(\$3.16)
				Fund Total:	\$28,736.15



Fund Revenue Distribution For Period

From 05-01-2021 To 05-31-2021

District Fund Description Year **Period Revenue** Account **District Total:** \$28,736.15 Totals by Year: 2021 (\$3.16) 2020 \$26,592.08 2019 \$941.42 2018 \$651.00 2017 \$473.16 2016 \$55.58 2015 \$8.13 2014 \$5.03 2013 \$2.23 2012 \$2.74 2011 \$2.35 2010 \$3.27 2009 \$1.31 2008 \$0.33 \$0.18 2006

2005

2003

1997

\$0.29

\$0.08



Fund Revenue Distribution For Period

	OMESCH			011 03-01-2021 10 03-31-2021			
Section Sect	District	Fund	Account	Description		Year	Period Revenue
Revenue 2020 \$81.01 \$2.70 \$2	DEARBO	ORN ISLA	AND WATER CONTROL DISTRICT				
2019 \$2.70		68-9010	DEARBORN ISLAND WATER CONTR	OL DISTRICT			
2018 \$1.82 2017 \$1.29 2016 \$0.23 2015 \$0.03 2014 \$0.02 2013 \$0.01 \$0.21 \$0.01 \$0.02 \$0.01 \$0.01 \$0.01 \$0.01 \$0.01 \$0.01 \$0.02 \$0.01 \$0.01 \$0.01 \$0.01 \$0.01 \$0.01 \$0.01 \$0.01 \$0.01 \$0.01 \$0.01 \$0.01 \$0.01 \$0.01 \$0.01 \$0.01 \$0.01 \$0.01 \$0.02 \$0.01 \$0.01 \$0.02 \$0.02 \$0.01 \$0.01 \$0.02 \$0.02 \$0.02 \$0.02 \$0.02 \$0.02 \$0.02 \$0.02 \$0.02 \$0.02 \$0.02 \$0.02 \$0.04 \$0.02 \$0.04 \$0.02 \$0.04 \$0.02 \$0.01 \$0.02 \$0.00 \$0			68-9010-27101	Revenue		2020	\$81.01
2017 \$1.29						2019	\$2.70
2016 \$0.23						2018	
2015 \$0.03							
2014 \$0.02 2013 \$0.01 \$0.01 \$0.01 \$0.01 \$0.01 \$0.01 \$0.01 \$0.01 \$0.01 \$0.01 \$0.01 \$0.01 \$0.01 \$0.01 \$0.02 \$0.02 \$0.02 \$0.02 \$0.02 \$0.02 \$0.02 \$0.02 \$0.02 \$0.02 \$0.02 \$0.02 \$0.02 \$0.02 \$0.02 \$0.01 \$0.02 \$0.01 \$0.05 \$0.01 \$0.05 \$0.01 \$0.05 \$0.01							
Control of the cont							
Control of the second of the							
Section Sect							
Interest Revenue 2020 \$0.20							
Company of the comp							
2018 \$0.26 2017 \$0.32 2016 \$0.06 \$0.06 \$0.06 \$0.06 \$0.06 \$0.06 \$0.01 \$0.02 \$0.01 \$0.02 \$0.01 \$0.02 \$0.01 \$0.02 \$0.01 \$0.02 \$0.01 \$0.02 \$0.01 \$0.02 \$0.01 \$0.02 \$0.00			68-9010-27102	Interest Revenue			
2017 \$0.32							
Control Cont							
Company of the comp							
Refund Interest Revenue 2012 \$0.01 \$0.02 \$0.01 \$0.02 \$0.02 \$0.02 \$0.02 \$0.02 \$0.002 \$0.							
Section Sect							
Refund Interest Revenue 2021 (\$0.01)							
Fund Total: \$88.23 District Total: \$88.23 Totals by Year: 2021 (\$0.01) 2020 \$81.21 2019 \$2.94 2018 \$2.08 2017 \$1.61 2016 \$0.29 2015 \$0.04 2014 \$0.02 2013 \$0.01 2012 \$0.02			69 0040 27402	Defined Interest Devenue			
District Total: \$88.23 Totals by Year: 2021 (\$0.01) 2020 \$81.21 2019 \$2.94 2018 \$2.08 2017 \$1.61 2016 \$0.29 2015 \$0.04 2014 \$0.02 2013 \$0.01 2012 \$0.02			66-9010-27103	Refund interest Revenue		2021	(\$0.01)
Totals by Year: 2021 (\$0.01) 2020 \$81.21 2019 \$2.94 2018 \$2.08 2017 \$1.61 2016 \$0.29 2015 \$0.04 2014 \$0.02 2013 \$0.01 2012 \$0.02					Fund	l Total:	\$88.23
2020 \$81.21 2019 \$2.94 2018 \$2.08 2017 \$1.61 2016 \$0.29 2015 \$0.04 2014 \$0.02 2013 \$0.01 2012 \$0.02					Distric	t Total:	\$88.23
2019 \$2.94 2018 \$2.08 2017 \$1.61 2016 \$0.29 2015 \$0.04 2014 \$0.02 2013 \$0.01 2012 \$0.02					Totals by Year:	2021	(\$0.01)
2018 \$2.08 2017 \$1.61 2016 \$0.29 2015 \$0.04 2014 \$0.02 2013 \$0.01 2012 \$0.02						2020	\$81.21
2017 \$1.61 2016 \$0.29 2015 \$0.04 2014 \$0.02 2013 \$0.01 2012 \$0.02						2019	\$2.94
2016 \$0.29 2015 \$0.04 2014 \$0.02 2013 \$0.01 2012 \$0.02						2018	\$2.08
2015 \$0.04 2014 \$0.02 2013 \$0.01 2012 \$0.02						2017	\$1.61
2015 \$0.04 2014 \$0.02 2013 \$0.01 2012 \$0.02						2016	\$0.29
2014 \$0.02 2013 \$0.01 2012 \$0.02							
2013 \$0.01 2012 \$0.02							
2012 \$0.02							
						2011	\$0.02



Fund Revenue Distribution For Period

DEXTER SANITARY DISTRICT 74-0000 DEXTER SANITARY DISTRICT 74-0000-27101 Revenue 2020 2019 2018 2015 2014 2013 2012 2011 2010 74-0000-27102 Interest Revenue 2020 2018 2015 2014 2015 2014 2013 2013 2012	\$213.71 \$7.42 \$4.20 \$0.04 \$0.05 \$0.01
74-0000-27101 Revenue 2020 2019 2018 2015 2014 2013 2012 2010 74-0000-27102 Interest Revenue 2020 2019 2018 2019 2010 2010 2010 2010 2010 2010 2010	\$7.42 \$4.20 \$0.04 \$0.05 \$0.01
2019 2018 2015 2014 2013 2012 2011 2010 74-0000-27102 Interest Revenue 2020 2019 2018 2015 2018 2015 2014 2015 2018 2015 2014 2013	\$7.42 \$4.20 \$0.04 \$0.05 \$0.01
2018 2015 2014 2014 2013 2012 2011 2010 74-0000-27102 Interest Revenue 2020 2019 2018 2018 2019 2018 2019 2018 2015 2014 2013	\$4.20 \$0.04 \$0.05 \$0.01
2015 2014 2013 2013 2012 2011 2010 74-0000-27102 Interest Revenue 2020 2019 2018 2015 2014 2014 2013	\$0.04 \$0.05 \$0.01
2014 2013 2012 2012 2011 2010 74-0000-27102 Interest Revenue 2020 2019 2018 2015 2014 2013	\$0.05 \$0.01
2013 2012 2011 2011 2010 74-0000-27102 Interest Revenue 2020 2019 2018 2015 2014 2013	\$0.01
2012 2011 2010 74-0000-27102 Interest Revenue 2020 2019 2018 2015 2014 2013	
2011 2010 74-0000-27102 Interest Revenue 2020 2019 2018 2015 2014 2013	\$0.01
2010 74-0000-27102 Interest Revenue 2020 2019 2018 2015 2014 2013	
74-0000-27102 Interest Revenue 2020 2019 2018 2015 2014 2013	\$0.01
2019 2018 2015 2014 2013	\$0.01
2018 2015 2014 2013	\$0.52
2015 2014 2013	\$0.66
2014 2013	\$0.67
2013	\$0.01
	\$0.02
2012	\$0.01
	\$0.01
2011	\$0.01
2010	\$0.01
74-0000-27103 Refund Interest Revenue 2021	(\$0.03)
Fund Total:	\$227.35
District Total:	\$227.35
Totals by Year: 2021	(\$0.03)
2020	\$214.23
2019	\$8.08
2018	\$4.87
2015	\$0.05
2014	\$0.07
2013	\$0.02
2012	\$0.02
2011	* 1
2010	\$0.02



Fund Revenue Distribution For Period

District	Fund	Account	Description		Year	Period Revenue
FERTILI	E DISTRI	CT IMPROVEMENT				
	68-6830	FERTILE DISTRICT IMPROVEMENT				
		68-6830-27101	Revenue		2020	\$25.76
					2019	\$0.85
					2018	\$0.57
					2017	\$0.42
					2016	\$0.05
		68-6830-27102	Interest Revenue		2020	\$0.01
					2019	\$0.03
					2018	\$0.08
					2017	\$0.07
				Fund	Total:	\$27.84
				District	Total:	\$27.84
			To	otals by Year:	2020	\$25.77
					2019	\$0.88
					2018	\$0.65
					2017	\$0.49
					2016	\$0.05



Fund Revenue Distribution For Period

District Fund	Account	Description	Year	Period Revenue
M S PARK COM	MUNITY RELATIONS PROG	GRAM		
57-00	00 M S PARK COMMUNIT	Y RELATIONS FEE		
	57-0000-27101	Revenue	2020	\$758.55
			2019	\$25.09
			2018	\$17.25
			2017	\$11.75
			2016	\$1.30
			2015	\$0.22
			2014	\$0.13
			2013	\$0.06
			2012	\$0.07
			2011	\$0.08
			2010	\$0.11
			2009	\$0.05
			2008	\$0.01
			2006	\$0.01
			2005	\$0.01
			2003	\$0.01
			1997	\$0.02
	57-0000-27102	Interest Revenue	2020	\$1.86
			2019	\$2.26
			2018	\$2.77
			2017	\$2.72
			2016	\$0.43
			2015	\$0.08
			2014	\$0.05
			2013	\$0.03
			2012	\$0.04
			2011	\$0.05
			2010	\$0.09
			2009	\$0.04
			2008	\$0.01
			2006	\$0.01
			2005	\$0.02
			2003	\$0.01
	57-0000-27103	Refund Interest Revenue	2021	(\$0.09)
			Fund Total:	\$825.10



Fund Revenue Distribution For Period

From 05-01-2021 To 05-31-2021

istrict	Fund	Account	Description	Year	Period Revenue
				District Total:	\$825.10
				Totals by Year: 2021	(\$0.09)
				2020	\$760.41
				2019	\$27.35
				2018	\$20.02
				2017	\$14.47
				2016	\$1.73
				2015	\$0.30
				2014	\$0.18
				2013	\$0.09
				2012	\$0.11
				2011	\$0.13
				2010	\$0.20
				2009	\$0.09
				2008	\$0.02
				2006	\$0.02
					·

2005

2003

1997

\$0.03

\$0.02



Fund Revenue Distribution For Period

District	Fund	Account	Description	Year	Period Revenue
COBUR	G URBA	N RENEWAL DISTRICT			
	50-500	6 COBURG URBAN RENE	WAL AGENCY		
		50-5006-27101	Revenue	2020	\$6,505.85
				2019	\$215.29
				2018	\$144.27
				2017	\$96.39
				2016	\$10.21
				2015	\$1.05
				2014	\$0.78
				2013	\$0.23
				2012	\$0.42
				2011	\$0.50
				2010	\$0.70
				2009	\$0.30
				2008	\$0.08
				2006	\$0.05
				2005	\$0.10
				2003	\$0.03
		50-5006-27102	Interest Revenue	2020	\$16.02
				2019	\$19.31
				2018	\$23.14
				2017	\$22.41
				2016	\$3.42
				2015	\$0.38
				2014	\$0.34
				2013	\$0.12
				2012	\$0.25
				2011	\$0.32
				2010	\$0.49
				2009	\$0.24
				2008	\$0.07
				2006	\$0.05
				2005	\$0.10
				2003	\$0.04
		50-5006-27103	Refund Interest Revenue	2021	(\$0.78)
				Fund Total:	\$7,062.17



Fund Revenue Distribution For Period

From 05-01-2021 To 05-31-2021

District	Fund	Account	Description	Year	Period Revenue
			District	Total:	\$7,062.17
			Totals by Year:	2021	(\$0.78)
				2020	\$6,521.87
				2019	\$234.60
				2018	\$167.41
				2017	\$118.80
				2016	\$13.63
				2015	\$1.43
				2014	\$1.12
				2013	\$0.35
				2012	\$0.67
				2011	\$0.82
				2010	\$1.19
				2009	\$0.54
				2008	\$0.15
				2006	\$0.10

2005

2003

\$0.20



Fund Revenue Distribution For Period

District Fund	Account	Description	Year	Period Revenue
COTTAGE GROV	/E URBAN RENEWAL			_
50-501	1 COTTAGE GROVE URBAN RENEWA	L		
	50-5011-27101	Revenue	2003	\$0.05
	50-5011-27102	Interest Revenue	2003	\$0.07
			Fund Total:	\$0.12
			District Total:	\$0.12
		То	otals by Year: 2003	\$0.12



Fund Revenue Distribution For Period

District	Fund	Account	Description	Year	Period Revenue
CRESW	ELL URE	AN RENEWAL DISTRICT			
	50-5160	CRESWELL URBAN RENEWAL			
		50-5160-27101	Revenue	2020	\$300.09
		50-5160-27102	Interest Revenue	2020	\$0.72
		50-5160-27103	Refund Interest Revenue	2021	(\$0.04)
				Fund Total:	\$300.77
				District Total:	\$300.77
				Totals by Year: 2021	(\$0.04)
				2020	\$300.81



Fund Revenue Distribution For Period

District	Fund	Account	Description	Year	Period Revenue
EUGENE	URBAN	I RENEWAL DOWNTOWN			
	50-503	I EUGENE URBAN RENEWAL DOWN	TOWN		
		50-5031-27101	Revenue	2020	\$41,664.18
				2019	\$1,342.40
				2018	\$927.29
				2017	\$572.09
				2016	\$63.68
				2015	\$8.87
				2014	\$5.12
				2013	\$2.12
				2012	\$2.49
				2011	\$2.93
				2010	\$3.86
				2009	\$1.49
				2008	\$0.40
				2006	\$0.29
				2005	\$0.48
				2003	\$0.19
				1997	\$0.79
		50-5031-27102	Interest Revenue	2020	\$102.55
				2019	\$120.53
				2018	\$148.57
				2017	\$132.93
				2016	\$21.40
				2015	\$3.27
				2014	\$2.21
				2013	\$1.07
				2012	\$1.45
				2011	\$1.89
				2010	\$2.77
				2009	\$1.15
				2008	\$0.35
				2006	\$0.29
				2005	\$0.51
				2003	\$0.23
		50-5031-27103	Refund Interest Revenue	2021	(\$4.97)
				Fund Total:	\$45,134.87



Fund Revenue Distribution For Period

From 05-01-2021 To 05-31-2021

District Fund Description Year **Period Revenue** Account **District Total:** \$45,134.87 Totals by Year: 2021 (\$4.97)\$41,766.73 2020 2019 \$1,462.93 2018 \$1,075.86 2017 \$705.02 2016 \$85.08 2015 \$12.14 2014 \$7.33 2013 \$3.19 2012 \$3.94 2011 \$4.82 2010 \$6.63 2009 \$2.64 2008 \$0.75 2006 \$0.58

2005

2003

1997

\$0.99

\$0.42



Fund Revenue Distribution For Period

District	Fund	Account	Description	Year	Period Revenue
EUGENE	E URBAN	I RENEWAL RIVERFRONT			
	50-5033	B EUGENE URBAN RENEWAL RIVERF	RONT		
		50-5033-27101	Revenue	2020	\$49,515.28
				2019	\$1,456.33
				2018	\$860.10
				2017	\$585.33
				2016	\$59.37
				2015	\$6.65
				2014	\$3.36
				2013	\$1.40
				2012	\$1.27
				2011	\$1.35
				2010	\$1.70
				2009	\$0.63
				2008	\$0.15
				2006	\$0.09
				2005	\$0.15
				2003	\$0.05
				1997	\$0.21
		50-5033-27102	Interest Revenue	2020	\$121.87
				2019	\$130.77
				2018	\$137.81
				2017	\$136.00
				2016	\$19.97
				2015	\$2.47
				2014	\$1.46
				2013	\$0.71
				2012	\$0.75
				2011	\$0.87
				2010	\$1.22
				2009	\$0.49
				2008	\$0.12
				2006	\$0.10
				2005	\$0.15
				2003	\$0.06
		50-5033-27103	Refund Interest Revenue	2021	(\$5.90)
				Fund Total:	\$53,042.34



Fund Revenue Distribution For Period

From 05-01-2021 To 05-31-2021

District Fund Description Year **Period Revenue** Account **District Total:** \$53,042.34 Totals by Year: 2021 (\$5.90)2020 \$49,637.15 2019 \$1,587.10 2018 \$997.91 2017 \$721.33 2016 \$79.34 2015 \$9.12 2014 \$4.82 2013 \$2.11 2012 \$2.02 2011 \$2.22 2010 \$2.92 2009 \$1.12 2008 \$0.27 2006 \$0.19

2005

2003

1997

\$0.30

\$0.11



Fund Revenue Distribution For Period

District Fund	Account	Description	Year	Period Revenue
EUGENE URBA	N RENEWAL SL DOWNTOWN			
50-503	32 EUGENE URBAN RENEWAL SPECIA	AL LEVY - DOWNTOWN		
	50-5032-27101	Revenue	1997	\$0.68
			Fund Total:	\$0.68
			District Total:	\$0.68
			Totals by Year: 1997	\$0.68



Fund Revenue Distribution For Period

District Fund	Account	Description	Year	Period Revenue
EUGENE URBAN	RENEWAL SL RIVERFRONT			
50-5034	EUGENE URBAN RENEWAL SPECIA	AL LEVY - RIVERFRONT		
	50-5034-27101	Revenue	1997	\$0.18
			Fund Total:	\$0.18
			District Total:	\$0.18
			Totals by Year: 1997	\$0.18



Run: 6/3/2021 8:00:55 AM

LANE COUNTY

Fund Revenue Distribution For Period

District Fund	l Account	Description	Year	Period Revenue
SPRINGFIELD	ECONOMIC DEVELOPMENT AGE	ENCY		
50-50	56 SPRINGFIELD DOWNTOWN	I URBAN RENEWAL		
	50-5056-27101	Revenue	2020	\$13,598.16
			2019	\$425.04
			2018	\$279.98
			2017	\$136.91
			2016	\$11.40
			2015	\$1.47
			2014	\$1.09
			2013	\$0.29
			2012	\$0.19
			2011	\$0.27
			2010	\$0.37
			2009	\$0.18
			2008	\$0.03
	50-5056-27102	Interest Revenue	2020	\$33.49
	00 0000 27 102	interest revenue	2019	\$38.17
			2018	\$44.83
			2017	\$31.80
			2016	\$3.83
			2015	\$0.55
			2013	\$0.33 \$0.46
			2013	\$0.15
			2012	\$0.11
			2011	\$0.17
			2010	\$0.26
			2009	\$0.14
			2008	\$0.02
	50-5056-27103	Refund Interest Revenue	2021	(\$1.62
E0 E0	NEZ OLENIMOOD LIDBAN DENE	AA/AI	Fund Total:	\$14,607.74
50-50			2000	¢47.000.00
	50-5057-27101	Revenue	2020	\$17,220.99
			2019	\$542.59
			2018	\$375.22
			2017	\$233.86
			2016	\$26.46
			2015	\$3.67
			2014	\$2.14
			2013	\$0.81
			2012	\$0.96
			2011	\$0.43
			2010	\$0.57
			2009	\$0.24
			2008	\$0.08
			2006	\$0.03
			2005	\$0.02
	50-5057-27102	Interest Revenue	2020	\$42.35
			2019	\$48.72
			0040	\$60.11
			2018	
			2018 2017	
				\$54.29
			2017	\$54.29 \$8.89 \$1.33



Fund Revenue Distribution For Period

District	Fund	Account	Description	Year	Period Revenue
		50-5057-27102	Interest Revenue	2013	\$0.42
				2012	\$0.57
				2011	\$0.29
				2010	\$0.41
				2009	\$0.19
				2008	\$0.06
				2006	\$0.03
				2005	\$0.03
		50-5057-27103	Refund Interest Revenue	2021	(\$2.05)
				Fund Total:	\$18,624.62
				District Total:	\$33,232.36
				Totals by Year: 2021	(\$3.67)
				2020	\$30,894.99
				2019	\$1,054.52
				2018	\$760.14
				2017	\$456.86
				2016	\$50.58
				2015	\$7.02
				2014	\$4.60
				2013	\$1.67
				2012	\$1.83
				2011	\$1.16
				2010	\$1.61
				2009	\$0.75
				2008	\$0.19
				2006	\$0.06
				2005	\$0.05



District	Fund	Account	Description	Year	Period Revenue
URBAN	RENEWA	L AGENCY OF CITY OF FLORENCE			
	50-5043	FLORENCE URBAN RENEWAL			
		50-5043-27101	Revenue	2020	\$9,119.37
				2019	\$293.57
				2018	\$189.16
				2017	\$114.99
				2016	\$10.65
				2015	\$1.40
				2014	\$0.81
				2013	\$0.31
				2012	\$0.33
				2011	\$0.43
				2010	\$0.55
				2009	\$0.20
		50 5040 07400	Internal December	2008	\$0.04
		50-5043-27102	Interest Revenue	2020	\$22.45
				2019	\$26.33
				2018 2017	\$30.29 \$26.71
				2017	\$26.71 \$3.57
				2015	\$0.50
				2013	\$0.35
				2013	\$0.33
				2012	\$0.19
				2011	\$0.29
				2010	\$0.40
				2009	\$0.16
				2008	\$0.03
		50-5043-27103	Refund Interest Revenue	2021	(\$1.08)
				Fund Total:	\$9,842.16
				District Total:	\$9,842.16
				Totals by Year: 2021	(\$1.08)
				2020	\$9,141.82
				2019	\$319.90
				2018	\$219.45
				2017	\$141.70
				2016	\$14.22
				2015	\$1.90
				2014	\$1.16
				2013	\$0.47
				2012	\$0.52
				2011	\$0.72
				2010	\$0.95
				2009	\$0.36
				2008	\$0.07
				2000	Ψ0.07



Fund Revenue Distribution For Period

District	Fund	Account	Description	Year	Period Revenue
VENETA	URBAN	RENEWAL AGENCY			
	50-5061	VENETA URBAN RENEWAL AGENC	Υ		
		50-5061-27101	Revenue	2020	\$12,871.09
				2019	\$415.89
				2018	\$264.34
				2017	\$176.28
				2016	\$19.46
				2015	\$2.95
				2014	\$1.87
				2013	\$0.74
				2012	\$0.88
				2011	\$1.01
				2010	\$1.33
				2009	\$0.55
				2008	\$0.13
				2006	\$0.08
				2005	\$0.13
				2003	\$0.04
				1997	\$0.12
		50-5061-27102	Interest Revenue	2020	\$31.66
				2019	\$37.32
				2018	\$42.34
				2017	\$40.95
				2016	\$6.55
				2015	\$1.07
				2014	\$0.80
				2013	\$0.37
				2012	\$0.52
				2011	\$0.65
				2010	\$0.96
				2009	\$0.42
				2008	\$0.11
				2006	\$0.08
				2005	\$0.14
				2003	\$0.05
		50-5061-27103	Refund Interest Revenue	2021	(\$1.54)
				Fund Total:	\$13,919.34



Fund Revenue Distribution For Period

From 05-01-2021 To 05-31-2021

District	Fund	Account	Description	Year	Period Revenue
				District Total:	\$13,919.34
				Totals by Year: 2021	(\$1.54)
				2020	\$12,902.75
				2019	\$453.21
				2018	\$306.68
				2017	\$217.23
				2016	\$26.01
				2015	\$4.02
				2014	\$2.67
				2013	\$1.11
				2012	\$1.40
				2011	\$1.66
				2010	\$2.29
				2009	\$0.97
				2008	\$0.24
				2006	\$0.16
				2005	\$0.27

2003

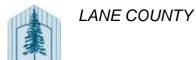
1997

\$0.09

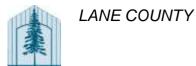


Fund Revenue Distribution For Period

District	Fund	Account	Description	Year	Period Revenue
CRESW	ELL WAT	ER CONTROL DISTRICT			
	67-6707	CRESWELL WATER CONTROL DIST	RICT		
		67-6707-27101	Revenue	2020	\$58.41
				2019	\$1.96
				2018	\$0.34
				2017	\$0.24
				2016	\$0.02
		67-6707-27102	Interest Revenue	2020	\$0.15
				2019	\$0.17
				2018	\$0.01
				2017	\$0.03
		67-6707-27103	Refund Interest Revenue	2021	(\$0.01)
			Fun	d Total:	\$61.32
			Distric	t Total:	\$61.32
			Totals by Year:	2021	(\$0.01)
				2020	\$58.56
				2019	\$2.13
				2018	\$0.35
				2017	\$0.27
				2016	\$0.02



District	Fund	Account	Description		Year	Period Revenue
JUNCTIO		WATER CONTROL-SPECIAL				
	68-6836	JUNCTION CITY WATER CONTROL -	- SPECIAL DISTRICT			
		68-6836-27101	Revenue		2020	\$583.76
					2019	\$19.60
					2018	\$13.92
					2017	\$9.45
					2016	\$1.03
					2015	\$0.15
					2014	\$0.07
					2013	\$0.02
					2012	\$0.02
					2011	\$0.02
					2010	\$0.03
					2009	\$0.01
					2008	\$0.01
					2005	\$0.01
		68-6836-27102	Interest Revenue		2020	\$1.43
					2019	\$1.76
					2018	\$2.22
					2017	\$2.21
					2016	\$0.35
					2015	\$0.05
					2014	\$0.03
					2013	\$0.01
					2012	\$0.01
					2011	\$0.01
					2010	\$0.03
					2009	\$0.01
					2005	\$0.01
		68-6836-27103	Refund Interest Revenue		2021	(\$0.07)
				Fund	d Total:	\$636.16
				Distric	t Total:	\$636.16
				Totals by Year:	2021	(\$0.07)
				Totals by Tour.	2020	\$585.19
					2019	\$21.36
					2018	\$16.14
					2017	\$11.66
					2016	\$1.38
					2015	\$0.20
					2014	\$0.10
					2013	\$0.03
					2012	\$0.03
					2011	\$0.03
					2010	\$0.06
					2009	\$0.02
					2008	\$0.01
					2005	\$0.02
					2003	φυ.υ2



District	Fund	Account	Description	Year	Period Revenue
RIVER F	ROAD WA	ATER CONTROL SUBDIS	STRICT 1		
	68-6845	RIVER ROAD WATE	R CONTROL SUBDISTRICT 1		
		68-6845-27101	Revenue	2020	\$230.48
				2019	\$7.38
				2018	\$4.81
				2017	\$3.41
				2016	\$0.36
				2015	\$0.05
				2014	\$0.03
				2013	\$0.01
				2012	\$0.01
				2011	\$0.01
				2010	\$0.02
		00 00 45 07400	Laterant Develope	2009	\$0.01
		68-6845-27102	Interest Revenue	2020	\$0.54
				2019	\$0.66 \$0.77
				2018 2017	\$0.77 \$0.79
				2017	\$0.79 \$0.12
				2015	\$0.12 \$0.01
				2013	\$0.02
				2013	\$0.02
				2012	\$0.01
				2011	\$0.01
				2010	\$0.01
		68-6845-27103	Refund Interest Revenue	2021	(\$0.03)
				Fund Total:	\$249.50
				District Total:	\$249.50
				Totals by Year: 2021	
				2020	(\$0.03) \$231.02
				2019	\$8.04
				2018	\$5.58
				2017	\$4.20
				2016	\$0.48
				2015	\$0.06
				2014	\$0.05
				2013	\$0.02
				2012	\$0.02
				2011	\$0.02
				2010	\$0.03
				2009	\$0.01



District	Fund	Account	Description		Year	Period Revenue
BLUE R	IVER WA	TER DISTRICT				
	67-6705	BLUE RIVER WATER DISTRICT				
		67-6705-27101	Revenue		2020	\$376.92
					2019	\$12.33
					2018	\$8.34
					2017	\$5.31
					2016	\$0.56
					2015	\$0.08
					2014	\$0.05
					2013	\$0.02
					2012	\$0.02
					2011	\$0.02
					2010	\$0.03
		67 6705 27402	Interest Devenue		2009	\$0.01 \$0.03
		67-6705-27102	Interest Revenue		2020	\$0.92 \$1.12
					2019 2018	\$1.12 \$1.35
					2016	\$1.35 \$1.25
					2017	\$1.25 \$0.19
					2015	\$0.19
					2013	\$0.03
					2013	\$0.02
					2012	\$0.01
					2011	\$0.01
					2010	\$0.02
					2009	\$0.01
		67-6705-27103	Refund Interest Revenue		2021	(\$0.04)
				Fund	d Total:	\$408.59
				Distric	t Total:	\$408.59
				Totals by Year:	2021	(\$0.04)
					2020	\$377.84
					2019	\$13.45
					2018	\$9.69
					2017	\$6.56
					2016	\$0.75
					2015	\$0.11
					2014	\$0.07
					2013	\$0.03
					2012	\$0.03
					2011	\$0.03
					2010	\$0.05
					2009	\$0.02
					2003	φ0.02



Fund Revenue Distribution For Period

District	Fund	Account	Description	Year	Period Revenue
GLENW	OOD WA	TER DISTRICT			
	67-6710	GLENWOOD WATER DISTRICT			
		67-6710-27101	Revenue	2020	\$2,934.33
				2019	\$98.59
				2018	\$66.95
				2017	\$47.47
				2016	\$5.32
				2015	\$0.77
				2014	\$0.47
				2013	\$0.20
				2012	\$0.24
				2011	\$0.28
				2010	\$0.37
				2009	\$0.16
				2008	\$0.04
				2006	\$0.03
				2005	\$0.05
				2003	\$0.02
				1997	\$0.11
		67-6710-27102	Interest Revenue	2020	\$7.23
				2019	\$8.86
				2018	\$10.73
				2017	\$11.03
				2016	\$1.80
				2015	\$0.28
				2014	\$0.20
				2013	\$0.10
				2012	\$0.13
				2011	\$0.18
				2010	\$0.27
				2009	\$0.12
				2008	\$0.03
				2006	\$0.03
				2005	\$0.05
				2003	\$0.02
		67-6710-27103	Refund Interest Revenue	2021	(\$0.35)
				Fund Total:	\$3,196.11



Fund Revenue Distribution For Period

From 05-01-2021 To 05-31-2021

District Fund Description Year **Period Revenue** Account **District Total:** \$3,196.11 Totals by Year: 2021 (\$0.35)2020 \$2,941.56 2019 \$107.45 2018 \$77.68 2017 \$58.50 2016 \$7.12 2015 \$1.05 2014 \$0.67 2013 \$0.30 2012 \$0.37 \$0.46 2011 2010 \$0.64 2009 \$0.28 2008 \$0.07 2006 \$0.06

2005

2003

1997

\$0.10

\$0.04



Fund Revenue Distribution For Period

District	Fund	Account	Description	Year	Period Revenue
HECETA	WATER	PUD			
	67-6715	HECETA WATER PUD			
		67-6715-27101	Revenue	2015	\$0.38
				2014	\$0.22
				2013	\$0.09
				2012	\$0.12
				2011	\$0.14
				2010	\$0.19
				2009	\$0.07
				2008	\$0.02
				2006	\$0.01
				2005	\$0.02
				2003	\$0.01
				1997	\$0.05
		67-6715-27102	Interest Revenue	2015	\$0.14
				2014	\$0.10
				2013	\$0.05
				2012	\$0.07
				2011	\$0.09
				2010	\$0.13
				2009 2008	\$0.06 \$0.02
				2006	\$0.02 \$0.01
				2005	\$0.01
				2003	\$0.02
				-	
				Fund Total:	\$2.02
				District Total:	\$2.02
				Totals by Year: 2015	\$0.52
				2014	\$0.32
				2013	\$0.14
				2012	\$0.19
				2011	\$0.23
				2010	\$0.32
				2009	\$0.13
				2008	\$0.04
				2006	\$0.02
				2005	\$0.04
				2003	\$0.02
				1997	\$0.05



Fund Revenue Distribution For Period

District	Fund	Account	Description	Year	Period Revenue
JUNCTI	ON CITY	WATER CONTROL	DISTRICT		
	68-683	5 JUNCTION CITY	Y WATER CONTROL DISTRICT		
		68-6835-27101	Revenue	2020	\$4,773.84
				2019	\$158.52
				2018	\$100.43
				2017	\$68.26
				2016	\$6.99
				2015	\$0.98
				2014	\$0.52
				2013	\$0.21
				2012	\$0.24
				2011	\$0.30
				2010	\$0.42
				2009	\$0.17
				2008	\$0.04
				2006	\$0.03
				2005	\$0.04
				2003	\$0.02
				1997	\$0.09
		68-6835-27102	Interest Revenue	2020	\$11.74
				2019	\$14.21
				2018	\$16.09
				2017	\$15.87
				2016	\$2.34
				2015	\$0.36
				2014	\$0.23
				2013	\$0.11
				2012	\$0.15
				2011	\$0.20
				2010	\$0.29
				2009	\$0.13
				2008	\$0.03
				2006	\$0.03
				2005	\$0.05
				2003	\$0.02
		68-6835-27103	Refund Interest Revenue	2021	(\$0.57)
				Fund Total:	\$5,172.38



Fund Revenue Distribution For Period

From 05-01-2021 To 05-31-2021

District Fund Description Year **Period Revenue** Account **District Total:** \$5,172.38 Totals by Year: 2021 (\$0.57)2020 \$4,785.58 2019 \$172.73 2018 \$116.52 2017 \$84.13 2016 \$9.33 2015 \$1.34 2014 \$0.75 2013 \$0.32 2012 \$0.39 2011 \$0.50 2010 \$0.71 2009 \$0.30 2008 \$0.07 2006 \$0.06

2005

2003

1997

\$0.09

\$0.04



Fund Revenue Distribution For Period

From 05-01-2021 To 05-31-2021

District	Fund	Account	Description		Year	Period Revenue
MARCO	LA WATE	ER DISTRICT				
	67-6725	MARCOLA WATER DISTRICT				
		67-6725-27101	Revenue		2020	\$213.67
					2019	\$6.81
					2018	\$4.35
					2017	\$2.92
					2016	\$0.31
					2015	\$0.04
					2014	\$0.02
					2013	\$0.01
					2012	\$0.01
					2011	\$0.01
					2010	\$0.01
		67-6725-27102	Interest Revenue		2020	\$0.52
					2019	\$0.62
					2018	\$0.73
					2017	\$0.70
					2016	\$0.10
					2015	\$0.01
					2014	\$0.01
					2013	\$0.01
					2012	\$0.01
					2011	\$0.01
					2010	\$0.01
		67-6725-27103	Refund Interest Revenue		2021	(\$0.03)
				Fund	d Total:	\$230.86
				Distric	t Total:	\$230.86
				Totals by Year:	2021	(\$0.03)
					2020	\$214.19
					2019	\$7.43
					2018	\$5.08
					2017	\$3.62
					2016	\$0.41
					2015	\$0.05
					2014	\$0.03
					2014	\$0.03
					2013	\$0.02
					2012	\$0.02
					2011	φυ.υ2

2010



Fund Revenue Distribution For Period

District	Fund	Account	Description	Year	Period Revenue
MCKEN	ZIE PALI	SADES WATER SUPPLY CO	RP		
	67-6727	MCKENZIE PALISADES \	WATER SUPPLY CORP		
		67-6727-27101	Revenue	2020	\$109.32
				2019	\$3.46
				2018	\$2.33
				2017	\$1.59
				2016	\$0.18
				2015	\$0.02
				2014	\$0.01
		67-6727-27102	Interest Revenue	2020	\$0.27
				2019	\$0.29
				2018	\$0.36
				2017	\$0.40
				2016	\$0.06
				2015	\$0.01
		67-6727-27103	Refund Interest Revenue	2021	(\$0.01)
				Fund Tota	I: \$118.29
				District Tota	l: \$118.29
				Totals by Year: 2021	(\$0.01)
				2020	\$109.59
				2019	\$3.75
				2018	\$2.69
				2017	
				2016	
				2015	
				2014	



Fund Revenue Distribution For Period

District	Fund	Account	Description	Year	Period Revenue
RAINBO	W WATE	ER & FIRE DISTRICT			
	67-673	5 RAINBOW WATER & FIRE DISTRICT			
		67-6735-27101	Revenue	2020	\$25,485.57
				2019	\$831.65
				2018	\$534.58
				2017	\$373.98
				2016	\$41.16
				2015	\$5.96
				2014	\$3.32
				2013	\$1.42
				2012	\$1.68
				2011	\$1.86
				2010	\$2.35
				2009	\$0.92
				2008	\$0.24
				2006	\$0.14
				2005	\$0.23
				2003	\$0.08
				1997	\$0.23
		67-6735-27102	Interest Revenue	2020	\$62.74
				2019	\$74.66
				2018	\$85.65
				2017	\$86.91
				2016	\$13.84
				2015	\$2.21
				2014	\$1.44
				2013	\$0.72
				2012	\$0.97
				2011	\$1.19
				2010	\$1.68
				2009	\$0.71
				2008	\$0.21
				2006	\$0.14
				2005	\$0.24
				2003	\$0.10
		67-6735-27103	Refund Interest Revenue	2021	(\$3.04)
				Fund Total:	\$27,615.74



Fund Revenue Distribution For Period

From 05-01-2021 To 05-31-2021

District Fund Description Year **Period Revenue** Account **District Total:** \$27,615.74 Totals by Year: 2021 (\$3.04)\$25,548.31 2020 2019 \$906.31 2018 \$620.23 2017 \$460.89 2016 \$55.00 2015 \$8.17 2014 \$4.76 2013 \$2.14 2012 \$2.65 2011 \$3.05 2010 \$4.03 2009 \$1.63 2008 \$0.45 2006 \$0.28

2005

2003

1997

\$0.47

\$0.18



Fund Revenue Distribution For Period

District	Fund	Account	Description	Year	Period Revenue
RIVER F	ROAD W	ATER DISTRICT			
	67-674	0 RIVER ROAD WATER DISTRICT			
		67-6740-27101	Revenue	2020	\$17,092.66
				2019	\$557.33
				2018	\$367.68
				2017	\$250.79
				2016	\$27.36
				2015	\$3.88
				2014	\$2.29
				2013	\$0.96
				2012	\$1.13
				2011	\$1.23
				2010	\$1.64
				2009	\$0.63
				2008	\$0.16
				2006	\$0.11
				2005	\$0.18
				2003	\$0.06
				1997	\$0.28
		67-6740-27102	Interest Revenue	2020	\$42.05
				2019	\$50.06
				2018	\$58.90
				2017	\$58.26
				2016	\$9.18
				2015	\$1.42
				2014	\$1.01
				2013	\$0.50
				2012	\$0.66
				2011	\$0.80
				2010	\$1.19
				2009	\$0.49
				2008	\$0.14
				2006	\$0.11
				2005	\$0.20
				2003	\$0.08
		67-6740-27103	Refund Interest Revenue	2021	(\$2.03)
				Fund Total:	\$18,531.39



Fund Revenue Distribution For Period

From 05-01-2021 To 05-31-2021

District Fund Description Year **Period Revenue** Account **District Total:** \$18,531.39 Totals by Year: 2021 (\$2.03)\$17,134.71 2020 2019 \$607.39 2018 \$426.58 2017 \$309.05 2016 \$36.54 2015 \$5.30 2014 \$3.30 2013 \$1.46 2012 \$1.79 2011 \$2.03 2010 \$2.83 2009 \$1.12 2008 \$0.30 2006 \$0.22

2005

2003

1997

\$0.38

\$0.14



Fund Revenue Distribution For Period

District	Fund	Account	Description		Year	Period Revenue
SHANGE	RI LA WA	TER DISTRICT				
	67-6900	SHANGRI LA WATER DISTRICT				
		67-6900-27101	Revenue		2020	\$916.92
					2019	\$30.04
					2018	\$19.66
					2017	\$13.57
					2016	\$1.47
					2015	\$0.21
					2014	\$0.12
					2013	\$0.05
					2012	\$0.06
					2011	\$0.06
			_		2010	\$0.09
		67-6900-27102	Interest Revenue		2020	\$2.27
					2019	\$2.71
					2018	\$3.12
					2017	\$3.14
					2016	\$0.50
					2015	\$0.07
					2014	\$0.05
					2013	\$0.03
					2012 2011	\$0.03 \$0.04
					2011	\$0.04 \$0.07
		67-6900-27103	Refund Interest Revenue		2010	(\$0.11)
				Func	H Total:	\$994.17
				Distric		\$994.17
				Totals by Year:	2021	
				Totals by fear:		(\$0.11)
					2020	\$919.19
					2019	\$32.75
					2018	\$22.78
					2017	\$16.71
					2016	\$1.97
					2015	\$0.28
					2014	\$0.17
					2013	\$0.08
					2012	\$0.09
					2011	\$0.10
					2010	\$0.16



From 05-01-2021 To 05-31-2021

strict	Fund	Account	Description	Year	Period Revenue
				Report Total:	\$10,545,770.89
				Totals by Year: 2021	\$124,106.74
				2020	\$9,546,508.85
				2019	\$367,380.31
				2018	\$266,429.17
				2017	\$199,148.80
				2016	\$27,256.01
				2015	\$4,129.69
				2014	\$2,500.32
				2013	\$1,125.47
				2012	\$1,327.07
				2011	\$1,655.99
				2010	\$2,224.46
				2009	\$985.55
				2008	\$285.43
				2006	\$182.00
				2005	\$316.69

(End of Report)

\$108.34

\$100.00

2003 1997